County Buildings Wellington Square AYR KA7 1DR Tel No: 01292 612474 AYRSHRE COUNCIL Comhairle Siorrachd Àir a Deas

23 June 2022

To: Councillors Philip Saxton (Chair), Mark Dixon, Ian Cochrane, Ian Davis, Hugh Hunter and Martin Kilbride.

All other Elected Members for information only

**Dear Councillor** 

#### **PARTNERSHIPS PANEL**

You are requested to participate in the above Panel to be held on <u>Tuesday 28 June 2022 at 10.00am</u> for the purpose of considering the undernoted business.

This meeting will be held on a hybrid basis for Elected Members, will be live-streamed and available to view at <a href="https://south-ayrshire.public-i.tv/">https://south-ayrshire.public-i.tv/</a>

Yours sincerely

# CATRIONA CAVES Head of Legal, HR and Regulatory Services

#### BUSINESS

- 1. Sederunt and Declarations of Interest.
- 2. Action Log and Work Programme

(copy herewith)

- 3. Ayrshire Roads Alliance Service Plan 2022/23 and Performance Report 2021/22 Report by the Director Place (copy herewith)
- 4. Local Performance Report: Police Scotland Report by the Assistant Director People

(copy herewith)

- 5. Local Performance Report: Scottish Fire and Rescue 2021/22 Full Year Performance
  And Service Update Report
  Report by the Assistant Director People (copy herewith)
- 6. Scottish Fire and Rescue Draft Strategic Plan 2022-25 Report by the Assistant Director People

(copy herewith)

# Partnerships Panel – 28 June 2022 Action Log

Date of Meeting Action No.	Report	Action	Assigned to	Update	Completed
15 September 2021	Ayr Gaiety Partnership Performance Report	The Chair requested a Briefing Note on the future viability of the Ayr Gaiety.	Assistant Director  – People.	After discussion with the Chair of the Panel it was agreed that Senior Officers would discuss the current financial investment in the Ayr Gaiety Partnership and develop a paper outlining the future viability and required investment from the Council. This would also include business plan proposals from the Ayr Gaiety Partnership around their future sustainability.	On Agenda 23 March
17 November 2021	Ayr Common Goods Fund	Provide record of lease history of the three properties in Sandgate currently up for sale/lease.	Service Lead – Asset Management and Community Asset Transfer	Email issued 18 January 2022 with details of properties currently available.	Completed

17 November 2021	Rozelle House	Panel requested update on major repair work at Rozelle House, including update on budget used.	Service Lead – Asset Management and Community Asset Transfer	Works commenced as planned although scope of works have increased but are progressing well. Work due to complete Spring 2022.  The spend to date is £130,000 from a contract amount of £384,911.04.  Although the funding has not been fully expended yet, it is legally committed. The building is wind and watertight.	Completed
17 November 2021	Steeple at Freemans Hall, Prestwick	Panel requested feedback on progress made at meeting held on 19 November 2021 regarding possibility of re-instatement of steeple.	Service Lead – Asset Management and Community Asset Transfer	The steeple at Freemans Hall was condemned and deemed structurally unsafe and taken down by the Council. The building is held in the Prestwick common good fund. The Council agreed to not rebuild the steeple in a report in December 2013. The costs to rebuild the steeple is considerable more than the funds currently held within the Prestwick	Completed

				common good. There are no current proposals to erect the Steeple at the Freemans Hall.
17 November 2021	Room Bookings & Revenue	Panel requested breakdown by Local Authority of the 2,800 room nights and £260,000 revenue.	Co-ordinator (Destination, Promotion and Inclusive Participation)	VisitScotland is working with Expedia to try to drill down into the data to identify spend specifically in South Ayrshire. An update will be provided once the information is received. Visit Scotland still awaiting feedback from Expedia.

# **Petition update**

Action	Update
Petition refused in terms of 2.5 and 2.6.7 of the Council's Petitions Protocol. In terms of 2.6.7. — it would be inappropriate for this Panel to consider the petition as the matter is one which has its own procedures. In this case, Road Traffic Regulations which are a planning matter.	The Head of Legal, HR and Regulatory Services notified the Lead Petitioner of the rejection of the Petition, in keeping with clause 3.2 of the Council's Petitions Protocol. She also advised the Petitioner that this matter was forwarded to Ayrshire Roads Alliance asking them to treat it as a service request.
Petition refused in terms of 3.1 and 2.5 of the Council's Petitions Protocol relating to signatures and addresses. Also, no information provided on the previous steps taken to resolve the matter.	The Head of Legal, HR and Regulatory Services notified the Lead Petitioner of the rejection of the Petition, in keeping with clause 3.2 of the Council's Petitions Protocol.
The Petition was due to be heard by the Panel on 18 November 2020. The Lead Petitioner requested that the Petition be carried forward to the next meeting of the Panel as businesses would be much clearer with regard to the impact of Covid-19, he also advised that he had experienced difficulties setting up conference calls with committee members to discuss the Petition and stated that this had seriously affected the BID Petition preparation.	The Petition was due to be heard at Panel on the 10 February 2021. As a result of further Covid-19 restrictions, the Petitioner was given the option of joining the meeting remotely, or carrying forward the Petition to the next Panel meting on the 21 April 2021, the Petitioner chose the latter. The Petitioner was contacted ahead of the April Panel and asked to confirm that he wished the Petition to proceed, the Petitioner responded that he was having difficulty contacting two members of his committee and requested a further adjournment. Following consideration by the Monitoring Officer, the Petitioner was informed that a further adjournment would not be possible given that the Panel was ready to hear the Petition in November 2020, accordingly the Petition would fall. This would not preclude a further Petition being brought at a later date.
	Petition refused in terms of 2.5 and 2.6.7 of the Council's Petitions Protocol. In terms of 2.6.7. – it would be inappropriate for this Panel to consider the petition as the matter is one which has its own procedures. In this case, Road Traffic Regulations which are a planning matter.  Petition refused in terms of 3.1 and 2.5 of the Council's Petitions Protocol relating to signatures and addresses. Also, no information provided on the previous steps taken to resolve the matter.  The Petition was due to be heard by the Panel on 18 November 2020. The Lead Petitioner requested that the Petition be carried forward to the next meeting of the Panel as businesses would be much clearer with regard to the impact of Covid-19, he also advised that he had experienced difficulties setting up conference calls with committee members to discuss the Petition and stated that this had seriously affected the BID

Bring Peace to Eastfield	Petition refused in terms of 2.6 Council's Petitions Protocol that it would be inappropriate for the Panel to consider a petition in the following circumstances: Paragraph 2.6.5 - if it" is considered to have potential to cause personal distress or loss" Paragraph 2.6.6 - if it" relates to an individual's circumstances or an individual's grievance or contains information by which individuals can be identified" Paragraph 2.6.11 - if it contains " matters that could damage a person'sreputation" Paragraph 2.6.12 - if it contains " an allegation or matter which could contain information that is not true or is defamatory, discriminate against someone"	The Head of Legal, HR and Regulatory Services notified the Lead Petitioner of the rejection of the Petition, in keeping with clause 3.2 of the Council's Petitions Protocol.
Save Ayr Citadel – 8 October 2021	The Petition was refused because it would not be appropriate for the petition to proceed to Panel whe it related to a decision taken by Council in the last 6 months. The Leadership Panel of 24 August 2021 considered a report on the proposed new leisure centre. Further, a petition application would not proceed to Panel where it involved matters with their own distinct procedures, such as Planning. The planning process had been triggered in relation to the proposals. During that process, members of the public would be able to make their representations known to the Council.	The Head of Legal, HR and Regulatory Services notified the Lead Petitioner of the rejection of the Petition, in keeping with clause 3.2 of the Council's Petitions Protocol.

# PARTNERSHIPS PANEL WORK PROGRAMME 2020 to 2022

Report	Assigned To	Due Date To Panel	Latest update
Scottish Fire and Rescue - Deliberate Fire Reduction Plan	Assistant Director - People	ТВА	Deferred to future Panel
Scottish Fire and Rescue – Draft Strategic Plan 2022-25	Assistant Director - People	28 June 2022	
South Ayrshire Council's Active Travel Strategy	Director - Place	ТВА	Deferred to future Panel

# **South Ayrshire Council**

# Report by Director – Place to Partnerships Panel of 28 June 2022

Subject: Ayrshire Roads Alliance Service Plan 2022/23 and Performance Report 2021/22

#### 1. Purpose

1.1 The purpose of this report is to present the Ayrshire Roads Alliance Service Plan for 2022/23 and the Performance Report for 2021/22.

#### 2. Recommendation

- 2.1 It is recommended that the Panel:
  - 2.1.1 considers the Ayrshire Roads Alliance Service Plan for 2022/23 (Appendix 1);
  - 2.1.2 notes that regular progress updates are provided to the Ayrshire Shared Service Joint Committee:
  - 2.1.3 scrutinises the performance scorecard for 2021/22 (Appendix 2); and
  - 2.1.4 otherwise, notes the content of this report.

## 3. Background

- 3.1 The Ayrshire Roads Alliance is a shared integrated roads and transportation service which was established on 1 April 2014, and provides a service for East Ayrshire Council and South Ayrshire Council. East Ayrshire Council acts as the lead authority for the Ayrshire Roads Alliance.
- 3.2 The first Service Plan for 2014/15 was approved by the Ayrshire Shared Service Ayrshire Roads Alliance Joint Committee on 23 May 2014. As part of the Service Planning process, it was agreed that the Service Plan would be approved prior to submission to both East Ayrshire Council and South Ayrshire Council. At its meeting on 10 June 2022, the Ayrshire Shared Service Joint Committee approved the 2022/23 Service Plan.
- 3.3 The Service Plan provides detail on the Ayrshire Roads Alliance's current operating position and sets out the vision, challenges, aims and objectives for the 2022/23 financial year. The activities to be undertaken in support of these objectives comprise the following:

- the service transformation plan;
- service performance through the Performance Management Framework;
- the Risk Register and Report which has established a method of effective management of risk to ensure service improvement through better service delivery; increased certainty and fewer surprises; more effective and efficient management of resources; reduced waste; and better management at all levels through improved decision-making; and
- through the Benefits Realisation Strategy and Plan which sets out how benefits will be tracked and controlled across the fully integrated Roads service.
- 3.4 The submitted Service Plan in Appendix 1 now reflects the settled position in terms of South Ayrshire Council 2022/23 budget approved on 3 March 2022.
- 3.5 In addition to revenue funding, the Ayrshire Roads Alliance receives funding from other sources including capital and grants from the Scottish Government, Strathclyde Partnership for Transport; and other locations including both external to the Council (e.g. Sustrans) and internal Council Departments.
- 3.6 The Ayrshire Roads Alliance has been in operation for just over eight years, and has achieved a significant amount in that time. The new integrated operating model provides an excellent platform for service delivery and will continue to facilitate a number of continuous improvement initiatives.
- 3.7 Significant challenges lie ahead in terms of maintaining good performance, dealing with financial pressures and their impact on service delivery and delivering on the Benefits Realisation Strategy and Plan to ensure that all the revenue saving targets are met. The Benefits Realisation Strategy and Plan was approved by the Ayrshire Shared Services Joint Committee on 1 May 2015.
- 3.8 The Service Plan contains a change programme, which is complemented by the Business Realisation Strategy and Plan. This has been designed to enable the Ayrshire Roads Alliance to achieve the objectives of the detailed business case set out in June 2013.

#### Performance Information

3.9 A range of performance data is used by the Ayrshire Roads Alliance to measure performance in accordance with statutory requirements to ensure coherent and regular reporting to stakeholders, including service planning actions, budgetary control measures, absence management, customer complaints and risk management. The Ayrshire Roads Alliance benchmarks its activities with the Association for Public Sector Excellence (APSE) and the Society of Chief Officers of Transportation in Scotland (SCOTS) to identify areas for improvement and cost reductions.

#### Performance Detail

3.10 In addition to the statutory indicators the Ayrshire Roads Alliance has a number of other service performance targets. The performance report for 2021/22 is included in Appendix 2.

3.11 The performance management framework reflects the service's desire to place the Customer at the heart of service delivery, and the need to provide continuous improvement in the most important issues including the condition of the road; response to fix street lights; response to fill potholes and other emergencies; and response to correspondence received.

# 4. Proposals

4.1 Members are asked to consider the Ayrshire Roads Alliance Service Plan for 2022/23 (Appendix 1), scrutinise the scorecard for 2021/22 and otherwise note the contents of this report.

#### 5. Legal and Procurement Implications

- 5.1 By virtue of the relevant statutory provisions principally detailed within the Roads (Scotland) Act 1984, the Council as local roads authority, is required to manage and maintain all publicly adopted roads within its geographical area other than those which are maintained and managed by the Scottish Ministers. Accordingly, the proposals detailed within this report are in compliance with the discharge of the statutory responsibilities which are incumbent upon the Council as local roads authority.
- 5.2 There are no procurement implications arising from this report.

# 6. Financial Implications

6.1 There are no immediate financial implications arising from this report.

## 7. Human Resources Implications

7.1 There are no immediate human resource implications arising from this report.

## 8. Risk

#### 8.1 Risk Implications of Adopting the Recommendations

8.1.1 There are no risks associated with adopting the recommendations.

### 8.2 Risk Implications of Rejecting the Recommendations

8.2.1 The Ayrshire Roads Alliance Risk Register and performance report is presented to every meeting of the Shared Service Joint Committee.

# 9. Equalities

9.1 The proposals in this report have been assessed through the Equality Impact Assessment Scoping process. There are no significant potential positive or negative equality impacts of agreeing the recommendations and therefore an Equalities Impact Assessment is not required. A copy of the Equalities Scoping Assessment is attached as Appendix 3.

## 10. Sustainable Development Implications

10.1 **Considering Strategic Environmental Assessment (SEA)** - This report does not propose or seek approval for a plan, policy, programme or strategy or document

otherwise described which could be considered to constitute a plan, programme, policy or strategy.

# 11. Options Appraisal

11.1 An options appraisal has not been carried out in relation to the subject matter of this report.

#### 12. Link to Council Plan

12.1 The matters referred to in this report contribute to Commitment 6 of the Council Plan: A Better Place to Live/ Enhanced environment through social, cultural and economic activities.

#### 13. Results of Consultation

- 13.1 There has been no public consultation on the contents of this report.
- 13.2 Consultation has taken place with Councillor Bob Pollock, Portfolio Holder for Economic Development, and the contents of this report reflect any feedback provided.

Background Papers Joint Committee Report on Service Plan 2022-23 10 June 2022

Joint Committee Service Plan Improvement Actions 2021/22

11 March 2022

Person to Contact Kevin Braidwood, Head of Roads – Ayrshire Roads Alliance

Opera House, 8 John Finnie Street, Kilmarnock, KA1 1DD; or

County Buildings, Wellington Square, Ayr, KA1 1DR

Phone 01563 503164

E-mail kevin.braidwood@ayrshireroadsalliance.org

Date: 15 June 2022



# **Service Plan 2022-2023**

**May 2022** 

A Partnership between East Ayrshire Council and South Ayrshire Council

# **Table of Contents**

INTRODUCTION	3
STRATEGIC CONTEXT	15
SERVICE PERFORMANCE FRAMEWORK	16
RISK, OPPORTUNITIES and CHALLENGES	19
	5
PROFILE OF SAVINGS AND COSTS OVER THE FIRST 10 YEARS	23
AVECUES DO ADS ALLIANOS INADDOVENADAS ACTION DI ANI 2024/22	25
AYRSHIRE ROADS ALLIANCE IMPROVEMENT ACTION PLAN 2021/22	25
APPENDIX 1 – ORGANISATIONAL CHART	34
APPENDIX 2-STRATEGIC AND LOCAL DELIVERY SPLIT SPLIT	36

# **INTRODUCTION**

The Ayrshire Roads Alliance is a shared integrated roads and transportation service which provides the roads service for East Ayrshire Council and South Ayrshire Council.

The Service is delivered with the overall objective of improving the road and transportation service in the East Ayrshire and South Ayrshire areas to move the Ayrshire Roads Alliance to a position that will deliver at least £8.634 million of savings by 2024.

The Ayrshire Roads Alliance is governed by the Ayrshire Shared Service Joint Committee. The Joint Committee has responsibility for all shared Council services in Ayrshire.

The Shared Services Minute of Agreement describes the functions of the Joint Committee as follows:

- making decisions within the confines of the service budget,
- developing and implementing a strategic policy framework,
- co-ordinating, monitoring and reviewing service performance,
- monitoring budget spend,
- considering and approving an annual Service Plan.

In addition, the "Joint Committee Arrangements for the Ayrshire Roads Alliance" document covers those issues that are specific to the Ayrshire Roads Alliance.

The two Councils involved in the Ayrshire Roads Alliance have each appointed four Elected Members to the Joint Committee. Meetings take place as often as required to conduct business, but at least twice per year in line with the terms of the Minute of Agreement.

The Alliance is responsible for all the roads and transportation activities listed in Appendix 2, split between strategic and local delivery, that are the responsibility of East Ayrshire Council and South Ayrshire Council. Both Authorities retain the role of Roads Authority under the Roads (Scotland) Act 1984 - Section 1.

# East Ayrshire Council - Strategic Issues

The East Ayrshire Community Plan is the sovereign and overarching planning document for the East Ayrshire area, providing the strategic policy framework for the delivery of public services by all local Partners. The Plan is the Council's Corporate Plan and covers the 15 years from 2015 to 2030.

The Vision contained within the Community Plan is shared by all Partners and states that:

"East Ayrshire is a place with strong, safe, vibrant communities where everyone has a good quality of life and access to opportunities, choices and high quality services which are sustainable, accessible and meet people's needs."

The Community Plan is implemented through three thematic Delivery Plans - Economy and Skills, Safer Communities and Wellbeing. The Plan is also implemented through the day to day work carried out by services across the Council.

**Service Improvement Plans** are an essential element of the Council's performance management and improvement framework. They set out the key issues for delivering services in support of the Community Plan Vision and priorities, provide a focus on performance improvement aligned to the Single Outcome Agreement and describe the service specific risks that may impact on the delivery of the Service.

The diagram below provides a graphic representation of the Council's Policy Planning Framework and shows the strategic context within which the Service Improvement Plans sit. In addition it shows the wider Performance Management and Improvement Framework which the Council has adopted to ensure the rigorous scrutiny of performance and drive service improvement across the Council.



# South Ayrshire Council - Strategic Issues

The Council Plan 2018-2022 sets out the Council's vision for the next four years, with a focus on "Our People, Our Place". The Plan details the high-level objectives and outcomes to be achieved by 2022.

The Council strategic objectives are:

- Effective leadership that promotes fairness;
- Reduce poverty and disadvantage;
- Health and care systems that meet people's needs;
- Make the most of the local economy;
- Increase the profile and reputation of South Ayrshire and the Council; and
- Enhanced environment through social, cultural and economic activities.

The Council Plan is supported by Plans for the People and Place Directorates, as well as the Health and Social Care Partnership which detail the proposed delivery outcomes.

These plans are the key documents which will provide the foundation to plan and manage services over the next four years.

There are a number of other key strategic documents that will inform the way forward for the Council which include:

South Ayrshire Profile	Demographic, social and economic statistics for the area.
Programme for Effective Governance	Vision for the future direction of the Council.
Directorate Plans	Programming the delivery of the Council Plan
Council Financial Strategy	Five year financial programme to achieve the Council Plan.
Council Asset Management Plan	Use of land and buildings deliver the Council Plan
Corporate Workforce Plan	Workforce planning aligned to business and people strategies.
Local Outcomes Improvement Plan	Focused Community Planning Partnership activity.

The Council Plan commitments will be achieved through:

Culture	Councillors, and staff ensuring a shared set of values that complements the South Ayrshire Way behaviours of positive, respectful and supportive, and underpins the work of the Council.
Governance	Councillors being demonstrably able to carry out effectively their governance and leadership functions, promoting fairness to all both within the Council and across South Ayrshire.
Partnerships	Effective partnership arrangements will reflect the Council's leadership role in community planning.
Locality planning	Establishing arrangements that are clear to residents, effective in their operation, well supported and responsive to community aspirations, and are accountable to all partners.
Place making	Councillors and officers working with communities to create local place plans and setting local priorities, with progress monitored and assessed.
Resources	Ensuring that there is effective engagement, including with communities to ensure that all annual budgeting, workforce planning and capital programmes are targeted to achieve Council Plan aspirations.
Service planning	Ensuring services work together to deliver Council Plan outcomes.
Structure	Ensuring services are structured to deliver Plan outcomes.
Systematic review	Designing systems to eliminate duplication; streamline processes; harness technology; improve online service access; and maximise the potential of our assets and workforce.
Workforce planning	Ensuring a stable and productive workforce, and improved staff consultation outcomes through succession planning, identifiable career paths, reviewed staff welfare provision, flexible work patterns to suit individual, family and community circumstances.
Regulation	Working within regulation to facilitate development, build fruitful networks with business and communities and reach out to residents.
Monitoring and Evaluation	Providing progress reporting, that is meaningful and drives improvement, based on meaningful baseline information and clear measures of success.

# The Ayrshire Regional Growth Deal

The three Ayrshire Councils have worked in partnership with other agencies, communities and businesses to secure the first Regional Growth Deal in Scotland. This will see £251.5 million of investment in key assets and key sectors across Ayrshire, underpinned by an ambition to facilitate economic growth across the region. The projects within the Growth Deal offer the best opportunity to attract private sector investment into Ayrshire and to transform the area. It is considered that the various interventions in the Growth Deal will unlock £300 million of private investment and deliver around 7,000 new jobs across a wide range of sectors.

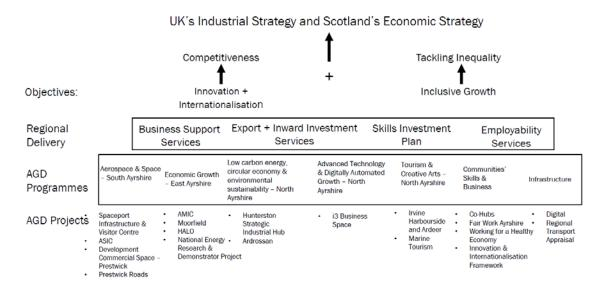
The vision is for Ayrshire to be "a vibrant, outward looking, confident region, attractive to investors and visitors, making a major contribution to Scotland's growth and local well-being, and leading the implementation of digital technologies and the next generation of manufacturing."

Project proposals and associated outline business cases have been prepared, reviewed, assessed and refined following feedback received from policy leads with the United Kingdom and Scottish Government and these now form the overall programme business case.

The Heads of Terms for the Ayrshire Growth Deal were signed on 8 March 2019. Partners are now working with Governments to agree the profiling and phasing of projects and the development of full business cases for those projects in 2020.

The figure below illustrates how the Ayrshire Growth Deal programme links to the Governments' objectives of increased growth and prosperity. The programme is based on the achievement of economic growth and inclusive growth with a clear focus on addressing the issues of innovation and productivity, and inequality across the regional economy.

#### AGD Strategic Framework



There are no transport projects within the current Ayrshire Growth Deal proposals outwith the areas where development is proposed. Connectivity and accessibility are key tenets of the Deal, and transport infrastructure will be essential to securing Ayrshire's economic growth.

#### **Ayrshire Growth Deal - Transport Projects**

It is essential that businesses are connected to markets to make Ayrshire more accessible to investors and visitors, and also to ensure communities are connected to employment and training, which is critical overall to securing Ayrshire's economic growth. Transport infrastructure will underpin the Growth Deal proposals and this has been developed to support the proposals as specified in the project business cases.

Ayrshire's key transport routes (road, rail, sea and air) are critical for businesses to enable goods to get to market, our communities to employment and for training opportunities. A number of key route improvements have been identified.

Transport Scotland has agreed to undertake the Regional Transport Appraisal for the Ayrshire Growth Deal area which commenced in early 2019. This work will ensure the appropriate consideration is given to the relevant Growth Deal projects. This work is part of the wider Strategic Transport Projects Review process in which named schemes will be identified. This will be beneficial to the Ayrshire area as it will confirm, the important strategic nature of the various Ayrshire Growth Deal proposals.

The current Strategic Transport Projects Review for the 20 year period from 2012 deals with just road and rail modes of transport. The new Strategic Transport Projects Review to be published by October 2022 will include all modes of travel including active travel and public transport. In addition, this work will develop transport projects outputs at a national, regional and local level.

Due to Covid-19, Transport Scotland has restructured the STPR2 into two phases. Phase 1 will focus on the short-term (up to 5 years) with a view to identifying interventions which can be accelerated to support a green economic recovery from Covid-19, and also those which embed, support and extend any increase in travel by sustainable travel modes, including positive behaviour change seen during the pandemic. Phase 2 will complete the review and report in autumn 2022, giving Scottish Ministers a programme of potential transport investment opportunities for the period 2022-2042.

#### **Projects**

The projects will be developed from the Transport Appraisal process. This work will identify the specific infrastructure required to underpin the Growth Deal to ensure the maximum economic benefit from investment is achieved. At this stage the project list is indicative and each will be assessed in line with the agreed objectives as part of the Regional Transport Appraisal for the Growth Deal through transport appraisal work.

- A70 Ayr to M74 link (East Ayrshire and South Ayrshire)
- A737 corridor improvement (North Ayrshire)
- A760 improvements (North Ayrshire)

- B741 Dalry to Saltcoats Link Road (North Ayrshire)
- A77/A77 Bellfield interchange (East Ayrshire)
- A77 Ayr bypass (South Ayrshire)
- A77 Maybole bypass (South Ayrshire) Complete
- Prestwick Aerospace Park access link road (South Ayrshire)
- Glasgow Prestwick Airport station upgrade (South Ayrshire)
- Glasgow to Carlisle (via Kilmarnock) rail upgrades (East Ayrshire)
- Ayrshire freight strategy (including ports) (All)

# **Levelling Up Fund**

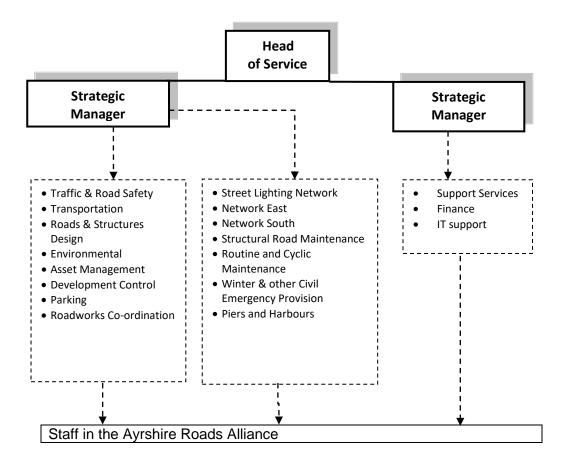
The Fund provides £4.8bn capital investment allocated through a competitive bid process that will operate from 2021/22 through to 2024/25. Total funding of £800m from the quantum has been allocated to Scotland, Wales and Northern Ireland with Scotland guaranteed to receive at least 9% (£432m) of the overall UK total. The fund will be jointly managed by the Ministry of Housing, Communities and Local Government (MHCLG), the Department for Transport (DfT) and HM Treasury

The Fund will focus on capital investment and the Fund Prospectus, which was published by the UK Government in March 2021, highlights that the first bidding round will accept bids which focus on the following specific themes; Investment in Transport Transport investments - including (but not limited to) public transport, active travel, bridge repairs, bus priority lanes, local road improvements and major structural maintenance, and accessibility improvements. The UK Government are requesting proposals for high-impact small, medium and by exception larger local transport schemes to reduce carbon emissions, improve air quality, cut congestion, support economic growth and improve the experience of transport users.

### **Our Current Service Resources**

Table 1 – The Ayrshire Roads Alliance Assets (as at 31 March 2022)

	EAC	SAC	Total
Number of staff			200
Length of Carriageway (km)	1,218	1,175	2,393
Length of Footways (km)	1,022	940	1,962
Number of Streetlights	20,626	20,105	40,731
Number of Traffic Signals	83	81	164
Number of Council owned bridges	618	360	978
Number of privately owned bridges	115	199	314
Number of gullys	27,692	26,040	53,732
Length of retaining walls (km)	6.8	3.0	9.8
Length of sea defences (km)	Nil	24	24
Piers and Harbours	Nil	1	1
No of depots	1	2	3



# Staff, Property and Fleet

The Ayrshire Roads Alliance has depots located at Gauchalland in Galston; Meadowhead in Coylton and Grangestone in Girvan. Offices are located in Kilmarnock, Ayr and at Girvan Harbour. We also have extensive vehicles, plant and equipment to allow our service to be delivered.

There will be an ongoing need for property and accommodation across the area for the Ayrshire Roads Alliance; for vehicle and equipment storage; and maintenance and staff facilities. It is important that property and accommodation is safe, secure, fit for purpose, and strategically placed to minimise the time spent travelling from depot to workplace to maintain the road asset, minimise the associated vehicle wear and tear, and emissions.

From April 2014, the following actions have been taken in relation to property and accommodation:

- Gauchalland Depot Street lighting operations have moved from Munro Place in Kilmarnock to Galston.
- The street lighting technical team is located at the Johnnie Walker Bond in Kilmarnock which now provides a more centralised service. This involved some staff transferring from Burns House in Ayr.
- The closure of the Underwood Depot in Cumnock has seen staff re-located to the Gauchalland Depot in Galston.

- All salt for the Ayrshire Roads Alliance previously stored in the Underwood Depot is now distributed from the Meadowhead Depot in Coylton.
- A rationalisation of fleet across the Ayrshire Roads Alliance has taken place resulting in a reduction in cost.

Further office developments include staff transferring from the Johnnie Walker Bond to the Opera House in Kilmarnock and from Burns House to Wellington Square and Town Hall in Ayr which was restricted due to COVID guidance.

Staff have now returned to the Opera House Kilmarnock on a rota based model with posts designated as fixed, flexible and mobile.

Staff will return to County Buildings and Ayr Town Hall in June 2022 on a rota hybrid model.

Depots at Galston, Ayr and Girvan were fully operational throughout the Pandemic and continued to support other services with waste collection and food delivery.

Our key messages from this work include:

The Ayrshire Roads Alliance completed an organisational review which delivers the current management structure which has generated £326,000 of revenue savings per year. This will contribute £2.242 million towards the Business Case savings target of £8.634 million. The Joint Committee agreed to this review on 1 April 2016, and the work was completed during 2017/18. In accordance with good management practice the Alliance continued to review staff provision, and completed the service re-design during 2021/22 with management actions realising a saving of £190,000,parking £86,000 and £293,000 in South Ayrshire.

The Ayrshire Roads Alliance has completed a depot review which will result in £404,362 of revenue savings by 2024. This included the closure of the Underwood Depot with staff transferring to Gauchalland Depot; and the Munro Place Street Lighting Depot with all street lighting staff now being based in Gauchalland. In accordance with good management practice the Alliance will continue to review depot and accommodation provision.

The Ayrshire Roads Alliance has completed the fleet review which will result in £1,350,699 of revenue savings by 2024. In accordance with good management practice the Alliance will continue to review fleet and plant provision.

#### **Budgets**

The Ayrshire Roads Alliance delivers the strategic and local services as stated in this Service Plan and listed in Appendix 2.

The budget to deliver these services is provided from East Ayrshire Council, South Ayrshire Council, and other external organisations. budgets for 2022/23 are confirmed and this is reflected in Tables 1 and 2.

**Table 1 - Budgets 2022/23** 

Council	Revenue	Non - Revenue	Total (£m)
East Ayrshire Council	£6,107,970	£16,023,632	£22,131,602
South Ayrshire Council	£5,892,848	£8,127,238	£14,020,086
Total	£12,000,818	£24,150,870	£36,151,688

# Table 2 provides the current non-revenue budgets for 2022/23

# Table 2- Non-Revenue Budgets

Funding Source	Type/Level of Funding	Annual Budget 2022/23
East Ayrshire Council		
Carriageway,	£5.125m	Current approved budget
Footway	£0.250m	£12.803m at Cabinet
Street Lighting.	£0.230m	meeting of 16 March
Traffic, Transportation &	£0.315m	2022.
Road Safety.		
Bridges & Culvert	£3.000m	
Replacement.		
Other works	£0.080m	
Kilmarnock Car Parks	£1.583m	
School Streets	£0.100m	
EV Charging	£0.100m	
Scottish Government	Cycling Walking and Safer Streets.	£0.778m
	Smarter Choices, Smarter Places.	£0.172m
	Deliver the Local Flood Risk	£0.114m
	Management Plan.	
	New Cumnock. Grant funding	Overall grant £2.020m
	equivalent to 80% of scheme	
	estimate of £6.29 million.	Total £3.084mm
Strathclyde Partnership	General funding	£2,270,000
for Transport		
Sustrans	Projects	£100,000
SFT	Funding for Strategic Strategy for	£0.060m TBC
	Public charging	
Scottish Timber Transport	Projects	£0.000m
Group	-	
'		
LED Street Lighting	LED Replacement	£3.650m
Replacement	,	

Funding Source	Type/Level of Funding	Annual Budget 2022/23		
South Ayrshire Council				
Roads Improvement Plan Bridge Works Street Lighting LED 20mph in Rural Villages Traffic Signals Girvan Harbour Slope Stabilisation EV Charging	£3.500m £0.840m £0.205m £0.232m £0.023m £0.390m £0.318m £0.190m £0.100m	£6.100m (Confirmed at Leadership meeting on 8 March 2022)		
Scottish Government	Cycling Walking and Safer Streets. Smarter Choices, Smarter Places.	£0.718m £0.158m		

	Deliver the Local Flood Risk Management Plan.	£0.173m		
Strathclyde Partnership for Transport	General funding	£0.500m		
Sustrans	Projects	£0.262m		
SFT	Funding for Strategic Strategy for Public charging	£0.060m TBC		
Scottish Timber Transport Group	Projects	£0.148m		

# STRATEGIC CONTEXT

#### **EAST AYRSHIRE COUNCIL**

The Community Plan 2015 - 2030 includes a Safer Communities Delivery Plan, which sets out the key actions to be undertaken and also measures progress. The Delivery Plan contains three distinct strategic priorities, all of which will be influenced by the activities undertaken by the Ayrshire Roads Alliance. These are:

- Make East Ayrshire a safe, secure and attractive place to live, work and visit.
- Improve community safety in neighbourhoods and homes and protect and support our most vulnerable individuals and families.
- Promote our vibrant communities by encouraging active and responsible citizenship.

## **Single Outcome Agreement (SOA)**

The SOA was reviewed and developed as a key element of the comprehensive review of the Community Plan to ensure alignment with strategic priorities and high level local outcomes. There are a number of National Outcomes which are supported by the activities undertaken by the Ayrshire Roads Alliance. The Community Planning Partnership receives an annual report in September each year at which they are advised of progress against the local outcomes previously agreed.

#### **SOUTH AYRSHIRE COUNCIL -**

The Local Outcomes Improvement Plan and Local Place Plans were introduced in 2017. The plan focuses on two strategic themes which emerged from the development process.

- Closing the poverty-related outcomes gap for children and young people in South Ayrshire
- Supporting older people to live in good health

The Plan is supported by a partnership wide focus on four priority areas

- Improving outcomes for looked after children and care leavers
- Providing support for young people who are carers
- Reducing social isolation and loneliness
- Support for people living with dementia and their carers

There will be an effort to improve outcomes for children and older people particularly in the Ayr North and Girvan Glendoune areas, and to identify transferable good practice to be used to support outcomes improvement in other parts of South Ayrshire. The work on progressing this work is taking place within the auspices of the Integrated Children's Services Strategic Delivery Partnerships and the Health and Social Care Partnership and this is supported by appropriate partnership work.

# SERVICE PERFORMANCE FRAMEWORK

#### PERFORMANCE AND BENCHMARKING

The Councils' performance management frameworks operate on a number of levels providing detail on strategic priorities, operational priorities and day to day management information. Within the Ayrshire Roads Alliance, the approach is fully integrated and aligned with the corporate frameworks.

- Strategic (Community Plan and Single Outcome Agreement; and Local Outcomes Improvement Plan)
- Operational Priorities (Council performance indicators)
- Management information (operational statistics, corporate measures of performance)

#### Strategic Issues

**East Ayrshire Community Plan 2015-30**. The Community Plan includes three Delivery Plans, which set out the key actions to be undertaken and measures to progress against them. The Delivery Plans contains distinct strategic priorities, which will be influenced by the activities undertaken by the Ayrshire Roads Alliance Service.

**Single Outcome Agreement.** The single outcome agreement has been reviewed and developed as a key element of the comprehensive review of the Community Plan in 2014/15 to ensure alignment with strategic priorities and high level local outcomes.

# **Operational Issues**

#### **Council Performance Indicators.**

The Ayrshire Roads Alliance reports on a number of performance indicators through an electronic Performance Management System. A management framework has been developed, which has been approved by the Joint Committee. The data includes both contextual and performance information thereby allowing statutory returns to be made facilitate benchmarking provide each Council and the Joint Committee with the information they require to monitor performance.

A performance scorecard is produced as an integral part of the Ayrshire Roads Alliance which is reviewed at the monthly Ayrshire Roads Alliance Management Team meetings and reported to every Joint Committee.

#### This scorecard is used to:

- monitor the progress in meeting the Ayrshire Roads Alliance's objectives;
- help managers to have performance-related conversations with staff;
- identify any problem areas that need addressed.

#### **Performance Management System**

Relevant information contained within the Performance Management System is provided for each four week period in a scorecard which is used by the Depute Chief Executive (Safer Communities) and the Head of Service to monitor performance activity and improvement within their respective management team meetings.

# **SCOTS/APSE Benchmarking Framework**

The Society of Chief Officers of Transportation in Scotland (SCOTS) and the Association for Public Sector Excellence (APSE) have developed a series of indicators to utilise SCOTS definitions using a single template.

The Alliance participates in the SCOTS/APSE benchmarking framework through the APSE Annual Return; the SCOTS/Institution of Civil Engineers "state of the network" annual return; and the Scottish Road Maintenance Condition Survey.

#### **Local Government Benchmarking Framework**

The Local Government Benchmarking Framework (LGBF) collates information from the APSE Annual Return that is published by the Improvement Service with specific actions to improve performance.

## **Monitoring and Review**

Monitoring of the service plan is the responsibility of the Joint Committee. An annual review will be completed and reported to the Joint Committee and both Councils. The Joint Committee will receive a six monthly update on the Service Plan progress. In addition, separate monthly meetings are held with the Depute Chief Executive responsible for the provision of the roads service within East Ayrshire Council; and the Executive Director responsible for the provision of the roads service within South Ayrshire Council.

Scrutiny in respect of the Joint Committee is undertaken by both Councils in accordance with their own processes as set out within their respective Corporate Governance arrangements. Matters in relation to service performance will be closely monitored by both Councils through the Joint Committee.

#### QUALITY MANAGEMENT AND ASSESSMENT

# **European Foundation for Quality Management (EFQM) Excellence Model**

The European Foundation for Quality Management (EFQM) Excellence Model is a practical self-assessment tool designed to promote continuous improvement within organisations by assessing their performance against concepts of tested and recognised good management practice. The EFQM Model is the cornerstone of Best Value. The service also has an externally accredited Quality Management System.

#### **ENGAGEMENT WITH SERVICE USERS**

The Ayrshire Roads Alliance will continue to undertake engagement with relevant service users. This engagement will take a number of forms through informing, consulting, involving, collaborating or empowering our service users.

Through 2022/23 we will continue engagement with our customers to ensure we maximise the involvement of our service users.

#### **CONSULTATION WITH EMPLOYEES**

## **Employee Engagement**

The Employee Attitude Survey identified a number of issues to be addressed. Employee engagement will continue through 2021/22 and this will take many forms including management meetings; team meetings and staff forums. The staff forums will take place when important Council or service information requires to be provided to staff. One of the main issues for 2021/22 was the transformation strategy for Ayrshire Roads Alliance and implemented April 2022.

# **Trade Union Meetings**

The Alliance will continue to engage with the Trade Unions through the established JCC process which involves meetings at a Corporate; Service and work specific level.

# RISK, OPPORTUNITIES and CHALLENGES

#### **Risk**

The Ayrshire Roads Alliance records risk using a "five by five" scoring matrix, for the risks identified which quantifies the assessment of the likelihood and severity of a particular risk occurring. This information is hosted on the Performance Management System and it is used to understand the impact of proposed controls and mitigations on the overall risk profile. This is a widely used tool in risk management.

The service risk register, and the Corporate Risk Registers, are aligned to the approach of identifying and recording risk, which ensures a consistent approach to service level risk recording. This allows service objectives and priorities, performance measures and service risks to be captured in a single document. These areas are closely aligned, and this approach offers benefits in business planning, service delivery, and performance and risk management.

The risk register for the Ayrshire Roads Alliance is presented to every meeting of the Joint Committee.

There continues to be a number of opportunities and challenges which the Ayrshire Roads Alliance faces over the next twelve months.

#### **Opportunities**

The opportunities include the following

- Although the Organisational Review was approved by Joint Committee on 1 April 2016 and implemented during 2017/18, we continued to review staff provision during 2020/21 as part of service re-design reported and approved by Cabinet 23 February 2022 the transformation and redesign was implemented from 1 April 2022.
- The Plant & Fleet review from June 2016 was implemented immediately. However, with new technology and the need to increase the number of electric vehicles then all plant and fleet will continue to be reviewed during 2022/23.
- The property and accommodation review from November 2016 and all the actions have been implemented. Nevertheless, with more agile and remote working, the Alliance will continue to review these issues during 2022/23, as part of the service re-design.
- The opportunity to continue to make significant revenue budget savings through the replacement of existing street lighting units with LED units cannot be understated. Work commenced in 2018/19 with work programmed to be completed in 2021/22, however completion has been delayed due to COVID and the impact of material shortages... It was expected that street lighting revenue delivery cost would reduce by more than 50%, however, the current challenge

against this, is the current rising energy costs as a result of wider economic issues.

- Use of Digital software to improve our gully, culvert, and harbour infrastructure management
- The developing Ayrshire Growth Deal will allow the provision of strategic transportation projects throughout the whole of Ayrshire with this work being carried out by Transport Scotland as part of the Strategic Transport Projects Review Regional Transport Appraisal work.

# Challenges

There are a number of challenges the Ayrshire Roads Alliance will face in 2022/23 which include the following.

#### **External**

- There is the potential to increase the utilisation of electric cars and vans to comply with emission standards and the Scottish Government decision to ensure that all new cars and vans are not powered through fossil fuel means by 2030. This will result in the reduction in harmful emissions, and an improvement to air quality.
- The Transport (Scotland) Bill places increased emphasis on low emission zones; smarter ticketing arrangements; the increased role and powers for the Roadworks Commissioner; the ban on pavement and double parking; the workplace parking levy and the ability for Councils to run public bus services.
- The National Transport Strategy will focus on sustainable, inclusive and accessible transport systems to promote prosperity, health and fairness. The Sustainable Transport Hierarchy will be used to inform budgetary decisions with walking first; then cycling; public transport; taxis and shared transport and then the private car. There is a need on many levels for more active travel and public transport use across Scotland. The Sustainable Investment Hierarchy will be used to inform budgetary decisions reduce the need to travel; maintain existing assets; make better use of existing capacity; and finally targeted infrastructure improvements.
- There continues the potential for re-organisation of roads services at a national and local level. The National Transport Strategy has identified the need to focus on increased collaboration, and this was considered through the Roles and Responsibilities Working Group which made recommendations to the Scottish Ministers including that future transport governance arrangements should be on the basis of some form of regional model allowing for variations in approach between different geographic regions; and
- There is the potential for continuous increases in the unit costs of electricity due to 'green taxes' and on-going energy costs. The Department of Energy and Climate Change has predicted that electricity prices are likely to double within the

next ten years. SCOTS reported a 20% increase in energy costs with a further 6% increase expected in 2022/23.

- However, provided the programme for LED lights is completed then the impact of this specific challenge may be reduced.
- Ensure the current Regional Transport Appraisal work aligns with the needs of East Ayrshire and South Ayrshire Council.
- Rising costs of oil based products and construction materials as a result of ongoing world issues with Bitumen and coated road stone increasing by 12%.
- Rising costs and shortage of general construction materials, steel, and high value electrical products.
- Changes to the use of rebated fuel (Red Diesel) for construction plant will see an increase in overall fuel costs.

## Internal

- There are increased austerity measures resulting in need to drive further efficiency savings over and above the £8.634m identified in the Benefits Realisation Strategy & Plan which was presented to Joint Committee on 1 May 2015.
- The need to increase the level of mobile working across the Ayrshire Roads Alliance workforce as a direct result of implementing the Roads Asset Management Plan and the impact of COVID. This has resulted in an increase in mobile technology, full use of the WDM Roads Maintenance and Management System, Artificial Intelligence and the decrease in the demand for desk and office space. As a result of COVID many of the aforementioned have been accelerated by the service in particular reduced desk space, mobile technology and the implementation of Artificial Intelligence, training has been delivered on this particular element for operational use from April 2022.
- The rise in demand for electricity charging points as a direct result of the greater number of electric vehicles and the Scottish Government initiative to ban the sale of new fossil fuel powered cars and vans from 2030.
- The impact of an ageing workforce and the need to ensure an appropriate knowledge transfer and succession planning; and service re-design. Work around this was carried out over 21/22 with a greater emphasis on the service being more resilient with an amended structure to be more community focused along with Modern Apprenticeships and trainee opportunities.

#### Resilience

- Continue to engage with community councils and community groups to improve local winter and flooding resilience. This allows these groups to take ownership of gritting the footpaths and minor roads; and attend minor flooding events and report them directly to the Alliance for action. The uptake to date has been encouraging and risen to 160 groups. This resilience work was recognised by the National Highways Industry in October 2021 and APSE in March 2022.
- Decreasing requirements for desk and office space due to the increase in mobilisation of workforce from the developing Roads Asset Management Plan using the WDM system and working patterns amended due to COVID will see an increase in 'hot desking' and access to welfare facilities at key strategic locations throughout the geographical area of the Ayrshire Roads Alliance, through service re-design.
- Improved adverse weather resilience during periods of heavy rain, and severe snow conditions.
- Ensuring improved resilience as a measure of our ability to successfully absorb future changes; to reshape ourselves; and a strategic capability to thrive.

# PROFILE OF SAVINGS AND COSTS OVER THE FIRST 10 YEARS

The Ayrshire Roads Alliance will achieve savings of £8.634 million by 2024.

This represents a saving on the costs to deliver the service when comparing the first year with later years. Table 3 has been extracted from the Detailed Business Case, and this shows the various costs/savings to be delivered. The reason for the variations in year one to year four is due to set up costs. In practice, these set up costs may be spread over a longer period to mitigate any operational risks. This may impact on when consequential savings are realised.

Continual updates on progress and targets will be contained within the service plan, and reported to the Joint Committee when required.

This savings will enable Councils to take individual decisions, either to bank their share of the savings, or to invest some or all in additional roads maintenance.

Strategic Delivery Savings for each Council are now calculated by considering a smaller group of core strategic delivery staff and that their costs are apportioned on a budget spend profile basis, in line with local delivery budget spend plus the actual capital expenditure in that specific year.

Local Delivery Savings are pro rata to the existing budgets.

Table 3 – Ayrshire Roads Alliance Total Revenue Savings

	Year 1	Year 2	Year 3	Year 4	Year 5	Year 6	Year 7	Year 8	Year 9	Year 10	Total
	14/15	15/16	16/17	17/18	18/19	19/20	20/21	21/22	22/23	23/24	
Proposed Savings (£m)	0.696	-0.426	-0.730	-1.049	-1.187	-1.188	-1.187	-1.188	-1.187	-1.188	-8.634
Savings to date (£m)	0.696	-0.441	-0.971	-1.315	-1.768	-2.515	-3.067	-3.636	-3.828		
Total Proposed Savings (£m)	0.696	0.270	-0.460	-1.509	-2.696	-3.884	-5.071	-6.259	-7.446		
Total Actual Savings to date (£m)	0.696	0.255	-0.715	-2.031	-3.799	-4.283	-5.582	-6.703	-7.464		

To date savings of £7.464 million have been realised from a target of £3.828. Million. This is £3.636 million ahead of target.

The Benefits Realisation Strategy and Plan has provided the framework for achieving the £8.634 million of savings by 2023.

The Benefits Realisation Strategy and Plan

• Ensures benefits are identified and also defined at the outset, and appropriately linked to the East Ayrshire and South Ayrshire Council's strategic objectives.

- Ensures relevant business areas are prepared to realising their defined benefits.
- Reduces the risk of unrealistic optimism in the Detailed Business Case and subsequent benefits realisation dilution or delay during or after potential implementation.
- Drives the process of realising benefits, including benefits measurement, tracking and recording benefits as they are realised.
- Uses the defined, expected benefits as a roadmap for the programme, providing a focus for delivering change.

# AYRSHIRE ROADS ALLIANCE IMPROVEMENT ACTION PLAN 2022/23

	Action	Success Criteria/ Desired Outcome	Responsible	Timescale	Details	
1	Continue to use the integrated Roads Asset Management Plan across the Ayrshire Roads Alliance.	There is one Asset Plan for the Service delivering a risk based approach for full service delivery	Head of Service	March 2023.	SCOTS RAMP Project. Development work has been extended with staff attending various external workshops to progress this work.	
2	Continue to prepare details for developing an integrated Local Transport Strategy.	A Strategy covering both Council areas, which will involve consultation with stakeholders. Information will be gathered to inform the future Local Transport Strategy.  Continue to contribute to the Scottish National Transport Strategy, Regional Transport Strategy and Strategic Transport Projects Review work.	Head of Service	March 2023	The Regional Transport Strategy, through SPT, has just commenced on which the Alliance has Board membership. The Local Strategy will be created as an appendix to the Draft RTS when this is published in June 2022	
3	Action the Flood Risk Management Plan	Complete schemes and undertake studies. Inform the next national cycle of potential flood risk management schemes beyond 2022.	Head of Service	January 2023	Continue with construction of new Cumnock Phase 2. Continue design work on the Irvine Valley Work. Continue with flood study works for the River Ayr, River Doon and in Girvan.  Continue to engage with SEPA with the final document due for publication Autumn 2022 with reports brought to committees within East and South Ayrshire.	
4	Improve the condition of the road network.	Improve annual roads survey results which are part of the	Head of Service	Site works will be undertaken	Key dependencies are the Road Improvement Plans approved by the relevant Committees in	

	Action	Success Criteria/ Desired Outcome	Responsible	Timescale	Details
		SRMCS work. Ensure the Alliance undertakes more proactive maintenance.		throughout 2022/23.	East Ayrshire and South Ayrshire in spring 2022. Progress is provided to members, and relevant Committees.
5	Ensure the road network remains safe through raising awareness and improving road safety through education, engineering and enforcement.	Reduce road accidents in line with government targets. Provide appropriate traffic management schemes and initiatives.	Strategic Manager Roads and Transportation	March 2023	Scottish Government and SCOTS guidance is used. A key dependency is the Road Improvement Plans which are presented to Cabinet and Leadership each year.
6	Improve the condition of the bridge stock.	Improve bridge condition index. Reduce the number of weight restricted bridges. Complete all general, special and principal bridge inspections.	Design & Environment Manager	March 2023	Through the Road Asset Management Plan. Key dependencies are Road Improvement programmes approved by Committees in East Ayrshire and South Ayrshire in spring 2022.  Deliver the capital and revenue programmes.
7	Manage and improve the street lighting asset and install energy efficient lighting schemes.	Maintain high standard of fixing dark street lights. Complete the LED lighting replacement programme in both East Ayrshire and South Ayrshire.	Head of Service	October 2023	Through the Road Asset Management Plan, with additional funding being provided to commence the LED programme.  At present performance is 35% of streets lights are now LED in EAC; and 80% in SAC. On target for completion within timescales.
8	Maximise and deliver externally funded sources of work	Identify external funding sources and deliver work on time and on budget. Improve infrastructure; and contribute to improving the condition of the network.	Head of Service	Works will be undertaken throughout the 2022/23.	External sources, including Timber Transport, SUSTRANS, SPT - Regional Transport Partnership, CWSS - Cycling Walking and Safer Streets. Scottish Government Bridge Fund.SFT
9	Implementation of Parking Strategy	Develop	Head of Service	Works will be undertaken	Amendments to TRO's, lining, signing and residential parking permits and implementing

	Action	Success Criteria/ Desired Outcome  Responsible		Timescale	Details
10	Prepare Service Plan	Publish	Head of Service	through 2022/23 Annual	an improved process using digital technology.  East Ayrshire Council Community Plan. South Ayrshire - Local Outcomes Improvement Plan and Local Place Plans. Draft Plan to be submitted to Joint Committee in December 2022.
11	Continue to review insurance costs and insurance issues.	Review current practices to minimise insurance costs.	Head of Service	Complete	Ayrshire Roads Alliance Monthly Insurance Report.  There is good dialogue with the Risk & Insurance to ensure our work improves the number of repudiated claims. The number of claims has greatly reduced due to the implementation of the new Code of Practice.
12	Review Depots and Accommodation	Continue to review in 2022/23 from initial work was completed in 2017 as a result of amended working practices.	Head of Service	March 2023	Joint Committee Reports of November 2016.  Although initial work has been completed we continue to strive to make depot and accommodation cost savings. Further work will continue on this as a result of COVID and the return to office space during 2022/23.
13	Review vehicle and plant costs	Continue to review in 2021/22 from initial work that was completed in 2017.	Head of Service	March 2023	Joint Committee Reports of June 2016  The service continues to review fleet requirements with the most recent improvement being on the management of vehicle utilisation, electric vehicles and Telematics.
14	Monitor and exercise Business Continuity Plans	Improved resilience.	Business Support Manager	Review and update following relevant local and	Existing East Ayrshire and South Ayrshire Council plans

	Action	Success Criteria/ Desired Outcome	Responsible	Timescale	Details
				national events.	
15	Continue to use the Roads Costing System to its full potential.	Improve service performance from both an on-site and financial perspective.	Business Support Manager	August 2022	Revised roads costing system was fully operational from November 2018.  The system continues to be used to monitor performance and work is ongoing to implement digital timesheets linked to the Roads Costing System.
16	Support and contribute to the Ayrshire Growth Deal	Transport Summit has taken place and outcomes are included in the National Transport Strategy, Regional Transport Strategy and the Strategic Transport Projects Review.	Head of Service	October 2022	The Transport Appraisal being led by Transport Scotland commenced in January 2019. We continue to engage with Transport Scotland to ensure the Ayrshire Growth Deal transportation work is included in Strategic Transport Projects Review 2 work.
17	Regional Transport Strategy	Successfully contribute to the preparation of this work being led by SPT. The Alliance has Board representation.	Head of Service	June 2022	SPT documents and existing Regional Transport Strategy  Work is on-going with the completion date for the draft RTS to be published June 2022.
18	Regional Transport Appraisal	Ensure the various projects identified as part of this work are included in the Strategic Transport Projects Review.	Head of Service	October 2022	Transport Scotland documents  Work is on-going with the completion date for the STPR2 of October 2022.
19	National Transport Strategy	East Ayrshire and South Ayrshire Councils contribute to this process to ensure the sustainable transport hierarchy and sustainable investment	Head of Service	October 2023	In recognition of the anticipated increase in Active Travel work, it is proposed that a member of staff is dedicated directly to this work.

	Action	Success Criteria/ Desired Outcome	Responsible	Timescale	Details
		hierarchy are delivered.			
20	National Transport Strategy – review of Governance	East Ayrshire and South Ayrshire Councils contribute to this process to ensure that the outcome/output meets the needs of the road users/communities in both Council areas.	Head of Service	March 2023	National Transport Strategy
21	Transport (Scotland) Bill -	East Ayrshire and South Ayrshire Councils contribute to this process to ensure the work provides the best outcome for road users in both Council areas.	Head of Service	Complete	Transport (Scotland) Bill received Royal Assent 15 November 2019.
22	Transport (Scotland) Bill -	East Ayrshire and South Ayrshire Councils contribute to this process to ensure a pragmatic approach is taken in delivering the pavement parking ban in both Council areas.	Head of Service	March 2023	Transport (Scotland) Bill and Transport Scotland Parking Standards working group still awaiting guidance from Transport Scotland.
23	Levelling Up Fund	East Ayrshire and South Ayrshire Councils contribute to this process to ensure that the outcome/output meets the needs of the road users/communities	Head of Service	June 2022	Levelling Up Fund bids will be submitted June 2022.

## **East Ayrshire Council Strategic Priorities 2022/23**

	Action	Success Criteria/ Desired Outcome	Responsible	Timescale	Details
1	Progress and complete the New Cumnock Flood Protection Project	Complete the flood prevention projects at the Leggate and beside the Afton Water.	Head of Service	November 2022	East Ayrshire Council and Scottish Government funding. The Leggat stage of the works was completed in August 2018 with the Afton Water phase commenced May 2021 with an 18 month contract duration
2	Develop Projects approved from the Flood Risk Management Plan	Progress relevant studies and inform the developing list of schemes for cycle two of the national protection schemes to be delivered from 2022.	Head of Service	October 2022	East Ayrshire Council and Scottish Government Funding. Continue with work on studies for the Irvine Valley, Dalrymple, Catrine and Dalmellington through the financial year.
3	Support and contribute to the Ayrshire Growth Deal	Stimulate economic growth and address inclusive growth concerns. Contribute to infrastructure projects which are being developed through the Regional Transport Appraisal work being led by Transport Scotland.	Head of Service	October 2022	The all Ayrshire Transport Appraisal being led by Transport Scotland commenced in January 2019. We will continue to engage with Transport Scotland to ensure the Ayrshire Growth Deal transportation work is included in Strategic Transport Projects Review work.
4	Transformation Strategy 2	Continue to provide a high quality roads service within decreasing available budgets. Includes service re-design work.	Head of Service	Complete	East Ayrshire Council reports to various Committees.  Work commenced and was completed by March 2022 including a full revision of ARA structure.
5	Active Travel Strategy	Develop active strategy for travel across South Ayrshire Network and East Ayrshire Network	Head of Service	Complete	A full review of active travel provision in East Ayrshire has been undertaken and this will be presented to the relevant East Ayrshire Council Committee Summer 2022.

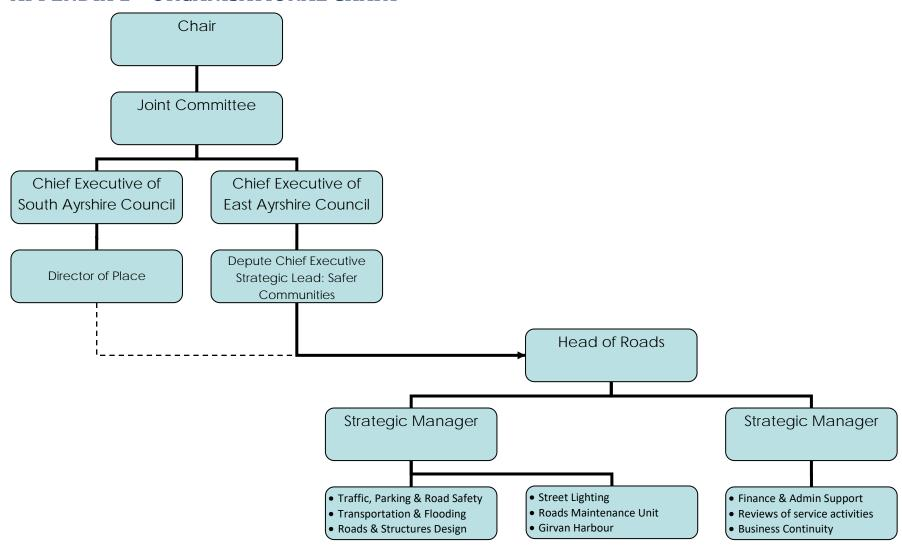
Action		Success Criteria/ Desired Outcome	Responsible	Timescale	Details
6	EV Strategy	Develop EV strategy across East Ayrshire Network	Head of Service	August 2022	A full review of EV provision in East Ayrshire has been undertaken at present and this will be presented to the relevant East Ayrshire Council Committee with further work being carried out in partnership with Scottish Futures Trust to assess public charging funding models.
7	Levelling Up Fund	Completion and Submission of Bid for improvements to Bellfield Interchange	Head of Service	June 2022	Design and modelling work to improve Bellfield to increase capacity and open up [development opportunities.
8	Ash Die back Strategy	Develop a risk based strategy for the management of Ash Die Back.	Head of Service	August 2022	Develop a risk based approach to the management of Ash Die Back.

## **South Ayrshire Council Strategic Priorities 2022/23**

	Action	Success Criteria/ Desired Outcome	Responsible	Timescale	Details
1	Implementation of car parking strategy for South Ayrshire.	Complete this work with improved parking provision and management.	Head of Service	Complete	A full review of car parking provision in South Ayrshire is being undertaken at present and this will be presented to the relevant South Ayrshire Council Committee.
2	Develop Projects approved from the Flood Risk Management Plan	Progress relevant studies and inform the developing list of schemes for cycle two of the national protection schemes to be delivered from 2022.	Head of Service	October 2022	Flood study work in the Girvan area is progressing and a report will be presented to the relevant South Ayrshire Council Committee.
3	Support and contribute to the Ayrshire Growth Deal	Stimulate economic growth and address inclusive growth concerns. Contribute to infrastructure projects which are being developed through the Regional Transport Appraisal work being led by Transport Scotland.	Head of Service	October 2022	The all Ayrshire Transport Appraisal being led by Transport Scotland commenced in January 2019. We will continue to engage with Transport Scotland to ensure the Ayrshire Growth Deal transportation work is included in Strategic Transport Projects Review work.
4	20mph speed restrictions in villages	Progress with the 20mph speed restrictions in all villages. Maintain engagement with the local communities.	Head of Service	March 2022 phase 1&2 Complete March 2023 phase 3	Completed phase 1 and 2. Design work and consultation phase 3
5	Anticipated Budget Reductions in 2022/23	Continue to provide a high quality roads service within decreasing available budgets. Includes service re-design work.	Head of Service	March 2023	Reports to various Committees.

Action		Success Criteria/ Desired Outcome	Responsible	Timescale	Details
6	Active Travel Strategy	Develop active strategy for travel across South Ayrshire Network	Head of Service	Complete	A full review of active travel provision in South Ayrshire has been undertaken and was presented to Leadership Panel. Strategy to be published.
7	EV Charging Strategy	Develop further the EV strategy for South Ayrshire Network	Head of Service	August 2022	A full review of EV provision in South Ayrshire was being undertaken and approved by Leadership Panel. This will be reviewed as a result of work with Scottish Futures Trust to assess public charging funding models.
8	Levelling Up Fund	Submission of Active Travel bid	Head of Service	June 2022	Joint bid with NAC for active travel route Ayr to Irvine
9	Levelling Up Fund	Submission of A70 Improvement Package	Head of Service	June 2022	Bid submission for A70 improvements.
10	Motorhome Trials	Develop Campervan sites along the coastline.	Head of Service	March 2023	Formalisation of two temporary sites at Girvan and Ayr and additional trials at Ballantrae, Maidens, Prestwick and Troon.
11	Strategic Economic Impact Assessment A75/A77	There is a growing desire to understand the importance / effectiveness of the improvements outlined along the A75 and A77.	Head of Service	July 2022	Public consultation / survey covering communities throughout Ayrshire (North, South and East) and Dumfries & Galloway is currently being undertaken. To date there has been approximately 600 responses, with more responses expected as the survey is promoted on social media and the radio. Final report complete for reporting July 2022.

## **APPENDIX 1 - ORGANISATIONAL CHART**



## **APPENDIX 2 - STRATEGIC AND LOCAL DELIVERY SPLIT**

## TABLE 1 - PROPOSED SPLIT BETWEEN STRATEGIC AND LOCAL DELIVERY

Strategic Service Delivery	Local Service Delivery
Asset and Performance Local Transport Strategy; Transportation Policy; Road Safety Plan; Cycling Strategy Council/Partner Liaison;	Transportation, Development Control and Road Safety  Maintenance of Bus Shelters; Split Cycle Offset Optimisation Technique (SCOOT) systems (an adaptive control system for controlled road crossings); Development Control; Bus Shelter Advertising; Shopmobility; Travel Planning; Planning Applications; Development Planning; Section 75 Agreements; Road Safety Audits; School Travel Plans; School Crossing Patrol; Road Safety Education.  Maintenance of Traffic signals, traffic signs, Traffic Orders; Traffic Counts, Accident Investigation and Prevention;
Asset and Performance Asset Management Plan; Performance Monitoring; Parking Strategy. Scottish Roadworks Register	Asset, Traffic and Parking Car Park Maintenance and Parking Enforcement. Roads Improvement Plan; Infrastructure Surveys; Inventory Management; Issue of Permits; Accident Investigation and Prevention;
Asset and Performance Flood Risk Management Strategy; Flood Risk Management Plans;	Design and Environment Maintenance of Watercourses, Bridges, Retaining Walls, Piers and Harbours. Watercourses; Flood Mitigation; Coastal Protection; Inspection of Piers & Harbours; Bridge Inspections and Maintenance; Structural Assessments; Technical Approval; Abnormal Load Routing; and Design of Major Road Schemes and Improvements. Road Construction Consents
Construction and Roads Maintenance Winter Service Planning; Street Lighting Management;	Operations Proactive, Reactive, Cyclic Maintenance of Roads and Footways; Winter and Weather Emergency Service; Proactive and Reactive Maintenance of Streetlights; Electricity costs for streetlights. Carriageway Inspections; Programming of Proactive, Reactive and Cyclic Maintenance; Street Lighting Design; Festive Lighting, Construction of Road Safety Schemes; Design of Minor Road Schemes.EV Charging.

Strategic Service Delivery	Local Service Delivery
Business Operations	
Scottish Roadworkers National Training Programme New Business opportunities	
Support Services HR, Finance, ICT, and Administrative Support.	

## TABLE 2 - CURRENT SPLIT BETWEEN STRATEGIC AND LOCAL DELIVERY

TABLE 2 - CURRENT SPLIT BETWEEN STRA	ALCOO AND LOOKE DELIVER.
Strategic Service Delivery	Local Service Delivery
Transportation, Development Control and Road Safety Local Transport Strategy; Transportation Policy; Road Safety Plan; Travel Planning, Cycling Strategy; Planning Applications; Road Construction Consents; Development Planning, Council/Partner Liaison, Section 75 Agreements; Road Safety Schemes; Road Safety Audits; School Travel Plans; School Crossing Patrol; Road Safety Education.	Transportation, Development Control and Road Safety  Maintenance of Bus Shelters; Split Cycle Offset Optimisation Technique (SCOOT) systems (an adaptive control system for controlled road crossings); Development Control; Bus Shelter Advertising; Shopmobility; Construction of Road Safety Schemes.
Asset, Traffic and Parking Asset Management Plan; Roads Improvement Plan; Infrastructure Surveys; Inventory Management; Scottish Roadworks Register; Issue of Permits; Performance Monitoring; Accident Investigation and Prevention; Traffic Orders; Traffic Counts; and Parking Strategy.	Asset, Traffic and Parking Maintenance of Traffic signals, traffic signs, Car Park Maintenance and Parking Enforcement.
Design and Environment Flood Risk Management Strategy; Flood Risk Management Plans; Watercourses; Flood Mitigation; Coastal Protection; Inspection of Piers & Harbours; Bridge Inspections and Maintenance; Structural Assessments; Technical Approval; Abnormal Load Routing; and Design of Major and Minor Road Schemes and Improvements.	Design and Environment Maintenance of Watercourses, Bridges, Retaining Walls, Piers and Harbours.
Operations Carriageway Inspections; Winter Service Planning; Programming of Proactive, Reactive and Cyclic Maintenance; Street Lighting Design and Management; and Festive Lighting.	Operations Proactive, Reactive, Cyclic Maintenance of Roads and Footways; Winter and Weather Emergency Service; Proactive and Reactive Maintenance of Streetlights; Electricity costs for streetlights.

## ANNUAL REPORT 2021/2022

ANNUAL PERFORMANCE INDICATORS		AYRSHIRE ROADS ALLIANCE							
(CALENDAR YEAR)	2014	2015	2016	2017	2018	2019	2020		
Number of people killed or seriously injured in road accidents per 100,000 population	25	29	29	33	59	46	36		
Number of slightly injured casualties per 100,000 population	147	176	138	150	181	86	65		

ANNUAL PERFORMANCE INDICATORS	APSE	APSE EAST AYRSHIRE COUNCIL									SOUTH AYRSHIRE COUNCIL								
(FINANCIAL YEAR)	Average	2011/13	2012/14	2013/15	2014/16	2015/17	2016/18	2017/19	2018/20	2019/21	2011/13	2012/14	2013/15	2014/16	2015/17	2016/18	2017/19	2018/20	2019/21
% of A Class roads that should be considered for maintenance	27.06%	29.70%	26.20%	24.60%	21.30%	19.10%	19.80%	21.20%	23%	22.10%	38.40%	41.60%	42.20%	40.50%	38.60%	38.20%	36.10%	34.40%	34.10%
% of B Class roads that should be considered for maintenance	31.89%	37.80%	37.80%	36.90%	34.20%	34.00%	35.70%	32.20%	32.50%	32.60%	47.90%	49.70%	50.40%	48.90%	43.90%	40.70%	38.10%	36.90%	37.30%
% of C Class roads that should be considered for maintenance	34.22%	42.10%	46.50%	45.50%	40.30%	38.50%	40.50%	40.60%	38.80%	33.50%	43.20%	48%	49.50%	43.90%	40.20%	41.40%	42.40%	42.20%	40.80%
% of unclassified roads that should be considered for maintenance	39.84%	43.60%	45.00%	44.10%	44.90%	45.60%	44.00%	43.70%	42.10%	42.30%	44.90%	46.20%	42.00%	43.30%	43.30%	41.40%	42.90%	42.30%	43.30%
Overall % of road network that should be considered for maintenance	-	40.60%	41.70%	40.80%	39.40%	39.10%	39.00%	38.40%	37.80%	36.80%	44.50%	46.80%	45.00%	44.10%	42.30%	41%	41.30%	37.80%	40.90%

AYRSHIRE ROADS ALLIANCE																
MONTHLY PERFORMANCE INDICATORS	APSE Average 2015/16	Target	Current Status	P1	P2	P3	P4	P5	P6	P7	P8	P9	P10	P11	P12	Comments
	<u>FINANCE</u>															
No of invoices paid within 30 days				428	906	1336	1,749	2,069	2453	2893						
No of Invoices Received	_	98%		431	917	1,366	1,782	2,107	2491	2939						Finance unable to provide data for the last 5 months due to system issues.
% of invoices paid within 30 days		3373	_	99%	98%	97%	98%	98%	98%	98%						However, all invoices have continued to be paid within the 30 days
Average Year to date of Number of Invoices paid within 30 days				99%	99%	98%	98%	98%	98%	98%						
						<u>H</u>	EALTH A	AND SAFE	TY							
Number of ARA Safety Inspections Completed within Timescale				52	52	47	50	51	46	40	46	48	49	52	51	
Number of ARA Safety Inspections Scheduled	92.02%	90%	1	52	52	47	50	51	48	44	46	48	49	52	51	
% of ARA Safety Inspections Completed within timescale				100%	100%	100%	100%	100%	96%	91%	100%	100%	100%	100%	100%	
Number of Health and Safety Incidents Reported to the Health and Safety Section		5		4	1	3	2	3	3	3	3	2	1	3	2	
Average Number of days to report an incident to the Health and Safety Section	,	5		1.5	4	2	1	1	1.3	1.7	2	1	2	2	1	
						<u>AE</u>	SENCE	MONITOR	<u>ING</u>							
Average days lost per employee	-		1	0.64	0.51	0.81	0.83	0.86	0.84	0.53	0.52	0.54	0.51	0.48	0.56	
							WELL	ENGAGE	)							
Visits to the ARA Website every month	-	49,000 per annum	1	2,421	4,649	7,036	7,331	5,340	6,710	6,940	5,128	4,016	5,312	7,123	7,068	
No of Twitter Followers every month	-		-	3,896	3,913	3,938	3,966	3,999	4,005	4,058	4,089	4,106	4,137	4,197	4,238	
Monthly visits to the website from social media	-	1,800 per annum	1	504	553	520	490	567	571	2082	1142	618	738	1989	2473	

MONTHLY PERFORMANCE INDICATORS	APSE	EAST AYRSHIRE COUNCIL	SOUTH AYRSHIRE COUNCIL

	APSE							EAST AYR	RSHIRE CO	UNCIL												so	OUTH AYRS	SHIRE COL	JNCIL					
MONTHLY PERFORMANCE INDICATORS	Average 2015/16	Target	Current Status	P1	P2	P3	P4	P5	P6	P7	P8	P9	P10	P11	P12	Target	Current Status	P1	P2	P3	P4	P5	P6	P7	P8	P9	P10	P11	P12	Comments
													FA	CETIME																
Number of staff who have received annual EAGER/PDR review		100%	<b>1</b>	11	10	14	14	14	14	14	14	14	14	14	14	100%		13	1	22	22	22	22	22	22	22	22	22	22	
% of staff who have received annual EAGER / PDR review		100 /8	_	1%	3%	3%	3%	3%	3%	3%	3%	3%	3%	3%	3%	100%		17%	3%	37%	37%	37%	37%	37%	37%	37%	37%	37%	37%	
													<u>P/</u>	ARKING																
Number of parking appeals accepted				5	40	27	28	15	33	30	24	22	20	25	23			12	22	25	15	43	38	37	29	12	19	50	42	
Number of parking appeals received	-	-	-	19	72	64	58	69	41	78	81	59	68	84	78		-	39	49	71	84	100	61	85	84	49	71	116	101	
% of parking appeals accepted				26%	56%	42%	48%	21%	80%	38%	30%	37%	29%	38%	29%			31%	45%	35%	18%	43%	62%	43%	35%	24%	27%	43%	42%	
					<u> </u>							RC	DADWORI	KS PROG	RAMME		•													
Physical % of Roadworks Programme Completed	-	100%	<b></b>	12%	22%	23%	26%	28%	30%	31%	35%	55%	62%	82%	100%	100%	1	7%	20%	30%	40%	50%	60%	75%	90%	98%	99%	100%	100%	
													BI	RIDGES		<u> </u>														
Number of General Bridge Inspections				61	22	54	27	75	66	51	48	0	49	78	52			28	42	70	51	74	31	23	53	4	0	0	26	
Number of General Bridges Inspected Year to Date	-	435	1	61	83	137	164	239	305	356	404	404	453	531	583	257	1	28	70	140	191	265	296	319	372	376	376	376	402	
Number of Special Bridge Inspections				11	68	11	66	6	63	7	62	7	62	7	62			25	2	26	2	25	2	25	2	24	2	24	4	
Number of Special Bridge Inspections Year to Date	-	372	1	11	77	88	154	60	123	130	192	199	261	268	330	150	1	25	27	53	55	80	82	107	109	133	135	159	163	
Number of Principal Bridge Inspections				0	0	0	0	0	0	0	0	0	0	0	0			6	0	6	0	0	6	5	3	6	2	14	6	
Number of Principal Bridge Inspections Year to Date	-	88	1	0	0	0	0	0	0	0	0	0	0	0	0	56	1	6	0	12	12	12	18	23	26	32	34	48	54	
												Ů						·				12		20	20	02	0.7	40	<b></b>	
			ı	ı	1	<u> </u>							PRIORIT	T I DEFE	<u>.c.15</u>	<u> </u>	Т	<u> </u>	Ι				I	Ι		Γ		Γ		
Number of Category 1 Road Emergency defect repairs made safe within 2 hours				2	2	2	3	4	2	3	20	4	14	0	4			1	2	1	13	7	2	3	16	20	1	1	1	
Number of Category 1 Repair Lines issued	91.20%	75%		2	2	2	3	4	2	3	20	4	16	0	5	75%		1	2	1	13	7	2	3	20	20	1	1	1	
% of Category 1 Road Emergency defect repairs made safe within 2 hours				100%	100%	100%	100%	100%	100%	100%	100%	100%	88%	-	80%			100%	100%	100%	100%	100%	100%	100%	80%	100%	100%	100%	100%	
													PRIORIT	Y 2 DEFE	CTS															
Number of Category 2 Road Emergency defect repairs made safe within 5 working days				24	13	26	15	10	6	12	4	18	189	2	32			25	2	11	43	50	5	13	11	80	16	4	14	
Number of Category 2 Repair Lines issued	76.23%	50%	<b></b>	30	28	27	17	18	11	19	6	24	217	6	36	50%	<b>1</b>	26	2	12	45	63	10	14	11	95	17	7	16	
% of Carriageway Category 2 Defects repaired within 5 working days				80%	46%	96%	88%	56%	55%	63%	67%	75%	87%	42%	89%	-		96%	100%	92%	96%	73%	50%	93%	100%	84%	94%	57%	88%	
													STREE	T LIGHTI	NG															
Number of Street Lighting repairs completed within 7				113	13	86	104	137	275	434	241	204	205	187	133			68	10	49	36	51	116	88	224	139	110	96	71	
working days  Number of Street Lighting Repair Lines Issued	88.07%	95%	<b>1</b>	121	28	91	107	142	291	458	302	268	259	202	141	95%		70	10	60	38	51	125	90	234	147	114	97	71	
% Street Lighting repairs completed within 7 working		2070																												
days				94%	46%	95%	97%	97%	95%	95%	80%	76%	79%	92%	94%			98%	100%	82%	95%	100%	93%	98%	96%	95%	96%	98%	100%	
			_	_									II	RAFFIC		_				_										

MONTH V PERFORMANCE INDICATORS	APSE							EAST AYE	SHIRE CO	DUNCIL												sc	UTH AYRS	SHIRE COL	JNCIL					
MONTHLY PERFORMANCE INDICATORS	Average 2015/16	Target	Current Status	P1	P2	P3	P4	P5	P6	P7	P8	P9	P10	P11	P12	Target	Current Status	P1	P2	Р3	P4	P5	P6	P7	P8	P9	P10	P11	P12	Comments
Number of Traffic light repairs completed within 48 hours				6	20	10	10	7	13	8	7	9	6	19	8			13	8	12	14	11	7	10	11	10	14	9	9	
Number of Traffic light repair lines issued	88.23%	95%	1	6	20	10	10	7	14	8	8	9	6	19	8	95%	1	13	8	12	14	11	8	10	12	10	15	10	10	
% of Traffic light repairs completed within 48 hours				100%	100%	100%	100%	100%	92%	100%	88%	100%	100%	100%	100%			100%	100%	100%	100%	100%	88%	100%	92%	100%	93%	90%	90%	
													COM	PLAINTS	1															
Number of Stage 1 Complaints responded to within allotted timescales				1	2	2	0	2	0	2	1	1	0	0	1			1	0	0	2	3	3	1	3	2	1	1	1	
Numer of Stage 1 Complaints received	-	100%	1	1	2	2	0	2	0	2	1	1	0	0	1	100%	1	1	0	0	2	3	3	1	3	2	1	2	1	
% of Stage 1 Complaints responded to within allotted timescales				100%	100%	100%	-	100%	-	100%	100%	100%	-	-	100%			100%	-	-	100%	100%	100%	100%	100%	100%	100%	50%	100%	
Number of Stage 2 complaints responded to within allotted timescales				0	0	0	0	0	2	2	0	0	0	0	0			0	1	0	1	0	0	0	0	0	1	0	1	
Number of Stage 2 complaints received	-	100%	1	0	0	0	0	0	2	2	0	0	0	0	0	100%	1	0	1	0	1	0	0	0	0	0	1	0	1	
% of Stage 2 complaints responded to within allotted timescales				-	-	-	-	-	100%	100%	-	-	-	-	-			-	100%	-	100%	-	-	-	-	-	100%	-	100%	
<u>ENQUIRIES</u>																														
Number of enquiries responded to within allotted timescales				122	130	87	93	95	103	88	90	104	109	98	102			35	26	36	54	61	33	32	44	51	62	68	34	
Number of enquiries received	83.44%	80%	1	140	158	118	131	123	131	110	103	136	128	120	129	80%	1	51	48	59	59	85	45	47	50	58	76	77	40	
% of enquiries responded to within allotted timescales				87%	82%	74%	71%	77%	78%	80%	87%	76%	85%	81%	77%			68%	54%	61%	92%	72%	73%	68%	88%	87%	81%	88%	85%	
												FR	EEDOM C	F INFOR	MATION															
Number of FOI & EIR requests responded to within 20 working days				14	15	11	9	13	15	9	13	3	14	16	11			8	11	8	12	10	17	8	21	6	14	8	19	
Number of FOI & EIR requests received	88.52%	100%		14	16	11	9	13	15	9	13	3	14	16	11	100%	1	8	11	8	12	10	17	8	21	6	14	8	19	
% of FOI & EIR requests responded to within 20 working days				100%	94%	100%	100%	100%	100%	100%	100%	100%	100%	100%	100%			100%	100%	100%	100%	100%	100%	100%	100%	100%	100%	100%	100%	
												<u>P</u>	UBLIC LIA	BILITY C	LAIMS															
Number of Public Liability claims closed				24	7	17	10	6	6	4	8	6	9	5	6			11	3	14	11	11	8	1	3	2	0	3	3	
Number of Public Liability claims received	_	_	_	22	12	8	9	7	4	5	6	3	7	3	2			11	14	9	8	6	4	7	4	3	5	5	3	
Total number of open claims				9	3	7	2	4	3	1	2	3	2	2	1			12	7	6	2	2	2	3	2	2	13	6	2	
Number of Public Liability Claims that were successful				2	2	6	0	1	1	1	1	1	0	1	1			0	0	1	0	1	1	0	1	1	0	1	1	



## South Ayrshire Council Equality Impact Assessment Scoping Template

Equality Impact Assessment is a legal requirement under the Public Sector Duty to promote equality of the Equality Act 2010. Separate guidance has been developed on Equality Impact Assessment's which will guide you through the process and is available to view here: <a href="Equality Impact Assessment including Fairer Scotland">Equality Impact Assessment including Fairer Scotland</a> Duty

Further guidance is available here: <u>Assessing impact and the Public Sector Equality Duty: a guide for public</u> authorities (Scotland)

The Fairer Scotland Duty ('the Duty'), Part 1 of the Equality Act 2010, came into force in Scotland from 1 April 2018. It places a legal responsibility on Councils to actively consider ('pay due regard to') how we can reduce inequalities of outcome caused by socio-economic disadvantage, when making strategic decisions. See information here: <a href="Interim Guidance for Public Bodies">Interim Guidance for Public Bodies</a> in respect of the Duty, was published by the Scottish Government in March 2018.

#### 1. Policy details

Policy Title	Ayrshire Roads Alliance Service Plan
Lead Officer (Name/Position/Email)	Kevin Braidwood, Head of Roads - Kevin.Braidwood@ayrshireroadsalliance.org

## 2. Which communities, groups of people, employees or thematic groups do you think will be, or potentially could be, impacted upon by the implementation of this policy? Please indicate whether these would be positive or negative impacts

Community or Groups of People	Negative Impacts	Positive impacts
Age – men and women, girls & boys	No	Yes
Disability	No	Yes
Gender Reassignment (Trans/Transgender Identity)	No	Yes
Marriage or Civil Partnership	No	Yes
Pregnancy and Maternity	No	Yes
Race – people from different racial groups, (BME) ethnic minorities and Gypsy/Travellers	No	Yes
Religion or Belief (including lack of belief)	No	Yes
Sex – gender identity (issues specific to women & men or girls & boys)	No	Yes
Sexual Orientation – person's sexual orientation i.e. LGBT+, lesbian, gay, bi-sexual, heterosexual/straight	No	Yes
Thematic Groups: Health, Human Rights & Children's Rights	No	Yes

## 3. What likely impact will this policy have on people experiencing different kinds of social disadvantage? (Fairer Scotland Duty). Consideration must be given particularly to children and families.

Socio-Economic Disadvantage	Negative Impacts	Positive impacts
Low Income/Income Poverty – cannot afford to maintain regular payments such as bills, food, clothing	-	-
Low and/or no wealth – enough money to meet Basic living costs and pay bills but have no savings to deal with any unexpected spends and no provision for the future	-	-
Material Deprivation – being unable to access basic goods and services i.e. financial products like life insurance, repair/replace broken electrical goods, warm home, leisure/hobbies	-	-
Area Deprivation – where you live (rural areas), where you work (accessibility of transport)	-	-
Socio-economic Background – social class i.e. parent's education, employment and income	-	-

## 4. Do you have evidence or reason to believe that the policy will support the Council to:

General Duty and other Equality Themes Consider the 'Three Key Needs' of the Equality Duty	Level of Negative and/or Positive Impact (High, Medium or Low)
Eliminate unlawful discrimination, harassment and victimisation	No adverse impact identified. Low
Advance equality of opportunity between people who share a protected characteristic and those who do not	No adverse impact identified. Low
Foster good relations between people who share a protected characteristic and those who do not. (Does it tackle prejudice and promote a better understanding of equality issues?)	No adverse impact identified. Low
Increase participation of particular communities or groups in public life	No adverse impact identified. Low
Improve the health and wellbeing of particular communities or groups	High positive impact. SAC shall be seen to offer facilities which encourage tourists and positive impacts on the local economy.
Promote the human rights of particular communities or groups	No adverse impact identified. Low
Tackle deprivation faced by particular communities or groups	No adverse impact identified. Low

## 5. Summary Assessment

Is a full Equality Impact Assessment required?	
(A full Equality Impact Assessment must be carried out if	——YES
impacts identified as <b>Medium and/or High</b> )	
	NO

### Rationale for decision:

There are no negative implications associated with these proposals which are designed to deal with known issues around unregulated parking. All objectives shall be applied to ensure equality in approach and inclusion

Signed : Kevin Braidwood Head of Roads

**Date:** 14 May 2022

## **South Ayrshire Council**

# Report by Assistant Director - People to Partnerships Panel of 28 June 2022

**Subject:** Local Performance Report: Police Scotland

## 1. Purpose

1.1 The purpose of this report is to provide members of the Partnerships Panel with information about the end-year performance of Police Scotland in South Ayrshire.

#### 2. Recommendation

2.1 It is recommended that the Panel scrutinises the 2021/22 end-year performance report of Police Scotland in South Ayrshire and provides feedback to the representatives from Police Scotland.

## 3. Background

- 3.1 The Police and Fire and Rescue Reform (Scotland) Act 2012 created a national police force and a national fire and rescue service. The implications of the legislation for local authorities are that the Council will:
  - Comment on SPA and SFRS Strategic Plans;
  - Contribute to the preparation of the local plan for police and local fire and rescue plan and approve the plans;
  - Monitor the delivery of police and fire and rescue functions in the area and make recommendations for improvement; and
  - Provide feedback to the Local Police Commander and the Fire and Rescue Service Local Senior Officer.
- 3.2 The Local Police Plan for South Ayrshire was agreed at Leadership Panel on 25 May 2021. Performance is reported twice yearly and this report relates to the end-year performance.

#### 4. Proposals

4.1 The Area Commander has provided the attached performance report (Appendix 1) which Panel members are invited to scrutinise and provide feedback on. He will be in attendance at the Panel meeting.

## 5. Legal and Procurement Implications

- 5.1 There are no legal implications arising from this report.
- 5.2 There are no procurement implications arising from this report.

## 6. Financial Implications

6.1 Not applicable.

## 7. Human Resources Implications

7.1 Not applicable.

### 8. Risk

## 8.1 Risk Implications of Adopting the Recommendations

8.1.1 There are no risks associated with adopting the recommendations.

## 8.2 Risk Implications of Rejecting the Recommendations

8.2.1 If the recommendation is rejected then there is a risk that the Council is considered to not have discharged its responsibility under the Police and Fire and Rescue Reform (Scotland) Act 2012 in terms of scrutinising local performance.

## 9. Equalities

9.1 The proposals in this report allow scrutiny of performance. The report does not involve proposals for policies, strategies, procedures, processes, financial decisions and activities (including service delivery), both new and at review, that affect the Council's communities and employees, therefore an equality impact assessment is not required.

## 10. Sustainable Development Implications

10.1 Considering Strategic Environmental Assessment (SEA) - The proposals in this report do not represent a qualifying plan, programme, policy or strategy for consideration for SEA. There exists therefore no obligation to contact the Scottish Government Gateway and no further action is necessary. An SEA has not been undertaken.

### 11. Options Appraisal

11.1 An options appraisal has not been carried out in relation to the subject matter of this report.

## 12. Link to Council Plan

12.1 The matters referred to in this report contribute to Commitments 1 and 6 of the Council Plan: Fair and Effective Leadership/ Leadership that promotes fairness; and A Better Place to Live/ Enhanced environment through social, cultural and economic activities.

### 13. Results of Consultation

13.1 There has been no consultation on the content of this report which relates to performance of an external organisation.

Background Papers Report to Leadership Panel of 25 May 2021 - Local Police Plan

**2021-23** 

Person to Contact Kevin Anderson, Service Lead - Policy, Performance and

Community Planning.

County Buildings, Wellington Square, Ayr, KA7 1DR

Phone 01292 612982

E-mail kevin.anderson@south-ayrshire.gov.uk

Date: 23 June 2022

## **South Ayrshire Performance Summary Report** Reporting Period: 01/04/2021 - 31/03/2022



## **Total Crime**



-8.5%



8,322 Crimes

**ASB** 

**Incidents** Recorded

-12.5%\*



30,652

Violence/Homicide

-4.1%

**Drug Supply** 

-4.6%



**Sexual Crime** 

3.1%



205

**Hate Crime** 





107

-5.4%\*



7,218

**Domestic Abuse** 

Housebreaking

1,095

Robbery

Fraud

Speeding

Drink/Drug Driving

5.5%\*



-42.1%



7.1%



63.4%



-8.6%



-1.1%



Note: All percentage figures are based on the 5-year average. All data is based on Management Information and may be subject to change. \*5-yr Average figures are locally produced and not MI

## Introduction

This document has been compiled to look at the quarterly data available for South Ayrshire. The report will be based on the areas of focus identified within the Local Policing Plan agreed with the Local Authority. The 'Plan on a Page' document is available on Page 3, this provides details of the areas Police Scotland have agreed to report on.

This document will provide an overview of crime and incidents based on the requirements of the LPP. However there will be areas where reporting will be on a rotational/exceptions basis particularly within the Safer Communities and Community Wellbeing Priorities. The following list of contents provides an overview of the items included in this report:

TOPIC	SECTION	PAGE
Local Policing Plan	Plan on a Page	3
	Violence/Homicide	4
Serious Crime	Drug Supply	5
	Sexual Crimes	6
	Domestic Abuse	7
Safer Communities	Hate Crime	8
	Antisocial Behaviour	9
Acquisitive Crime	Housebreaking/Fraud	10
	Robberies	11
Community Wellbeing	Youth Engagement	12
	Substance Use	
Road Safety	Drink/Drug Driving	13
	Speeding	14
Public Confidence	User Satisfaction Survey	15
Complaints Against the Police	Complaints/Learning	16

## **SERIOUS CRIME—Violence/Homicide**

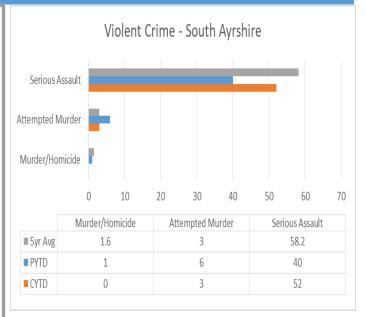
## **Analytical Context:**

In terms of violent crime the 2021/22 year shows an overall decrease of 4.1% on the 5-year average. As can be seen from the graph, Serious Assaults, remained below the 5-year average, although above the figure for the previous year. The detection rate at year end was 84.6% which is above both the previous year (77.5%) and the 5-year average (80.5%). In terms of location, there are more crimes in a Public space (n=35) with 62.9% of these being on a footpath or street. Ayr has recorded the greatest volume of crimes - 53.8%. It is notable that Girvan (7 crimes), Prestwick (7 crimes) and Troon (4 crimes) are the only other towns with more than two such crimes. The majority of victims are males, accounting for around 76.9% with an average age of 36.0. Domestic crimes will be examined further in the section dedicated to this topic.

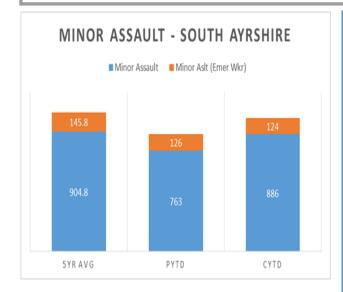
Murder and Attempted Murder figures remain low, there are three recorded Attempt Murders and no Murders. Both of these figures either match or are below the 5-year averages. Two of the Attempt Murders are still undetected (both of which are protracted domestic enquiries)

Finally, Minor Assaults have increased on 2020/21 but remain below the 5-year average. There were around 49 non-recent crimes recorded last year of which 67.3% remain undetected. Overall detection rates are down on 2020/21 at 65.1% and lower than the 5-year average (70.4%).

The new charges relating to the Protection of Workers is aimed at ensuring any assaults on shop workers are captured appropriately, during last year there were a total of 13 crimes recorded.



Source: Taken from Police Scotland Bulletin Data



Source: Taken from Police Scotland Bulletin Data

## Local Action/Context:

As has been highlighted in previous reports, South Ayrshire continues to have daily partnership meetings, sharing information regarding emerging issues and risks, with shared and appropriate actions thereafter being identified.

Particular care is taken to identify any repeat victims, offenders and locations so that plans can be made to prevent escalation. The night time economy under the banner Op Inver is a key focus working with Taxi Marshalls and St Andrews first aid. Visiting licensed premises continues to be a priority for officers and we use analytical data to identify key locations for High Visibility Patrols. During the reporting year, officers carried out a total of 1144 licensed premise inspections. In relation to violent crime, 43 common assaults were reported in licensed premises; 28 of which were in Public House, 8 in a licensed premises and 6 in a Night Club. 6 serious assaults were reported; 5 in a Public House and 1 in a Registered Club.

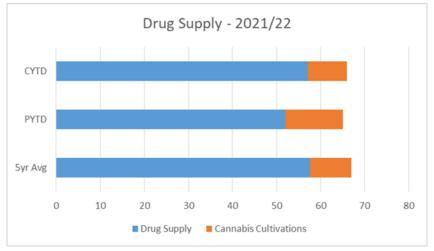
'Your Safety Matters' collaborative working group in response to the Chief Constable's pledge on assaults continues to support emergency workers across South Ayrshire to report assaults. Partners in this include British Transport Police, NHS Ayrshire & Arran, Scottish Fire & Rescue Service, SERCO and the Scottish Ambulance Service.

## **SERIOUS CRIME—Drug Supply**

## **Analytical Context:**

Total Drug Supply charges in South Ayrshire decreased slightly on the 5-year average – down 1.5% but increased by the same amount on the figures from the previous year. The number of Cannabis cultivations decreased over the year (n=9) compared to previous year when 13 were discovered.

Drug supply charges are often as a result of proactive work and therefore identifying any real patterns to where these crimes are taking place is difficult. Identifying potential suppliers is more likely to be the result of combined work with local officers and Divisional staff building on Community Intelligence provided by South Ayrshire residents and local organisations.



Source: Taken from Police Scotland Bulletin Data

## **Local Action/Context:**

Ayrshire Division benefits from a dedicated Pro-active Crime Team (PACT). These specialist officers are supported by dedicated intelligence officers in tackling Serious and Organised Crime (SAOC), in our communities. Ayrshire Division and in particular South Ayrshire have benefitted from a focussed approach in tackling SAOC, where national specialist resources and officers will assist local officers in the detection and arrest of those involved in the upper echelons of Serious criminality.

- •£500,000 of Class drugs have been recovered .
- £285,000 seized under the Proceeds of crime.

The work of the PACT is supported locally by our Priority Policing Team (PPT) who continue to target drug dealing, develop local intelligence and progress issues identified by members of the community. The PPT is supervised by the Localities Inspector so that their activity is focussed on emerging risks and concerns, many of which are also raised by elected members. Notable recoveries are often shared on our social media platforms, under the encompassing divisional drug strategy of "Operation Designate".

We are constantly mindful of the risks of county lines crimes within our communities and work with partners to raise awareness in community and educational settings of the warning signs.

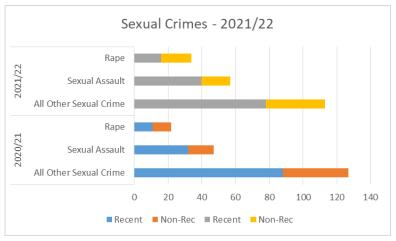
## **SERIOUS CRIME - Sexual Crime**

## **Analytical COntext**

There was an increase in the number of sexual crimes reported during 2020/21 - up 3.1% on the 5-year average. The biggest increase was noted in Rape crimes, up 39.1% on the 5-year average. It should be noted that 34.1% of crimes are non-recent, this includes 18 non-recent Rape crimes and 17 non-recent Sexual Assaults.

For 2021/22, the detection rate for all sexual related crime is 65.9%, which is reflective of last year. This is an increase on the 5yr average that stands at 61.0%.

Police Scotland has made a concerted effort to raise awareness and encourage survivors of sexual abuse to report incidents regardless of when they occurred. Every report is investigated thoroughly, albeit there can be challenges with tracing witnesses or securing forensic opportunities in relation to non-recent reports.



Source: Taken from Police Scotland Bulletin Data

#### **Local Action/Context:**

The safety of the public is the cornerstone and focus of Policing in Scotland and is aligned to Police Scotland Strategic Outcome number one: "Threats to public safety and wellbeing are resolved by a proactive and responsive police service". There continues to be an organisational commitment to tackling Violence against Women and Girls, with a number of areas including rape and sexual crime, domestic abuse and child protection recognised and designated as force priorities. Local policing continues to work in partnership to improve means of supporting our local community.

In April 2021 a number of incidents of sexual exposure were reported in Troon. Following a proactive policing operation involving locality policing and plain clothed officers we were able to trace and identify the offender who was reported to the Procurator Fiscal. This male pled guilty to all charges and is awaiting sentence.

In November 2021 we noted an alleged increase in reports of spiking. Locally we scrutinise all reports of spiking to ensure all early investigative opportunities are captured and the victim is fully supported. Through social media we continue to promote the safety of woman and girls. As a result of detailed enquiries we can confirm no alleged cases of spiking were noted.

We have also widely publicised the 'That Guy' campaign that has been very positively received by partners and the public in general, and will continue to develop ways to alter or change male behaviours, targeting offenders rather than victim behaviour.

A review has taken place in respect of presentation and key messages delivered by campus officer throughout south Ayrshire. The content of these presentation support the learning outcomes in the curriculum for excellence and local Policing priorities. At the same time this allows local flexibility to address emerging trends or concerns that can be factored in.

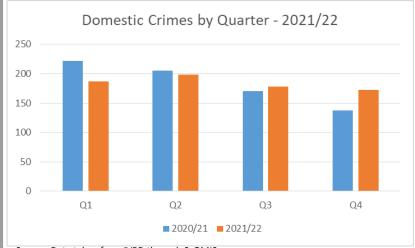
All sexual crimes are reviewed daily and all opportunity to detect these are overseen by a senior Investigating Officer (SIO).

## **SAFER COMMUNITIES—Domestic Abuse**

#### **Analytical Context:**

There has been an increase in the number of recorded Domestic Crimes in 2021/22 compared with the 5-year average (up 5.5%), however the figures for the last two years are almost identical. The chart opposite shows that crimes tend to peak in the first two quarters of the year. Crimes have shown lower numbers in the latter two quarters of the year, but were above the numbers recorded in the same periods in 2020/21.

Looking at the types of crimes being recorded between April and March (736) shows that there were two Domestic Attempt Murders (both non-recent), nine Serious Assault and around 40% of Domestic crimes were Common Assaults, although this figure would need further work to confirm the accuracy. Around 3.0% of Domestic crimes are sexual crimes with eight being Rape crimes.



Source: Data taken from iVPD through ScOMIS

## **Local Action/Context:**

South Ayrshire Police forms part of South Ayrshire Violence Against Women Partnership (VAWP), ensuring a comprehensive partnership response to violence against women. The VAWP ran a successful 16 days of actions and also a 'Reclaim the Night' march on 8th March 2021. Moreover SAC has funded an updated version of the "journey" on YouTube called "Chocolates and flowers". This 20 mins YouTube video outlined the issues of a coercive control relationship between young people. It has now been agreed for this resource to shared pan Ayrshire and will delivered within Schools as well as at diversionary events as appropriate.

Ayrshire's Operations Superintendent Chair's the monthly Disclosure Scheme for Domestic Abuse Scotland (DSDAS), giving people the right to ask about the background of their partner.

Multi Agency Risk Assessment Conferences (MARAC) protects victims of domestic abuse who are at risk of significant harm or death. Ayrshire wide work commenced to create MARAC in September 2021 (in partnership with South & North Ayrshire Councils, NHS Ayrshire & Arran, Police Scotland, ASSIST and the three Ayrshire Women's Aids). An Ayrshire MARAC has now been approved and funded. The Ayrshire MARAC will formally commence in summer 2022.

Inter agency referral discussions (IRDs) for Adult Support and Protection are in the process of being implemented, the goal of which is to introduce a similar system to the child referral pathway for an early assessment of risk and intervention. The purpose of IRDs are to share information and make joint assessments and decisions in relation to co-ordination of resources ensuring the safety and wellbeing of vulnerable adults and children. This is well established in relation to child protection procedures.

In September 2021 a further test of change of Trauma Informed Contact & Care (TICC) Initiative, previously referred to as Operation Encompass, took place within three cluster areas across Ayrshire, Including Ayr North. Due to the success of this in April 2022 it was up scaled across the whole of Ayrshire. This is a unique Police and Education early intervention safeguarding and wellbeing partnership, which supports children and young people exposed to domestic abuse.

## **SAFER COMMUNITIES—Hate Crime**

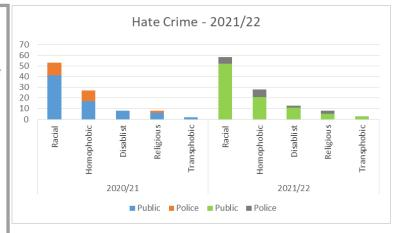
#### **Analytical Context:**

There were a total of 107 reported hate crimes in South Ayrshire for the period examined, this compares with 91 in the same period the previous year. Note that a single crime can have more than one hate crime type for example one incident could feature homophobic and sectarian language. (Note: Official data does not provide a 5-year average for this crime type yet).

The chart opposite provides a breakdown of the different types of hate crime being experienced and shows that racial crimes continue to be the most perpetrated hate crime. Homophobic crimes have remained relatively static over the two years, while disablist crimes have increased from 8 to 13.

A high proportion of the Homophobic crimes have been directed towards the Police (25%) whereas only 11.5% of Racial crimes were directed at the Police. Examination of the religious crimes shows all these were mainly sectarian slurs but did not appear to be football related.

There have been 5 repeat victims of hate crime, two repeat offenders and six repeat locations.



Source: Taken from the iVPD database through ScOMIS

### **Local Action/Context:**

Unfortunately, as can be seen by the analytical context, there has been occasions where victims have been targeted on more than one occasion. These crimes continue to be treated as a priority, with our efforts focused on policing the offenders robustly. We offer a further tailored level of service to the victims and their families within South Ayrshire where they are afforded further reassurance, signposted accordingly and continual support offered from our Prevention and Interventions Officer.

Locally, Ayrshire Division continues to sit on the Ayrshire Equality Partnership. We regularly conduct reviews of trends, noting no discernible hotspots, repeat offenders or repeat locations.

Efforts continue to provide education and support in relation to the impact of hate crime. Campus officers have also recently completed Keep Safe awareness training.

Of course, the War in Ukraine has led to a number of Ukrainian families arriving in South Ayrshire. We are committed to supporting there transition into our communities such as;

- Providing links to supporting material for operational officers and electronic copies also provided to SAC resettlement team. This includes documentation, such as Scots Law in Ukrainian
- Following receipt of family details / identified addresses add markers to police systems should officers need to attend.
- Distribution of war crime literature in order to co-ordinate the gathering of evidence from persons within Scotland for potential war crimes.

## SAFER COMMUNITIES—Antisocial Behaviour

## **Analytical Context:**

ASB incidents had been following a downward trend however 2020/21 saw a significant increase in incidents due to COVID restrictions and the number of reports relating to breaches of the restrictions. This year has recorded below average levels (down 5.4% on 5-year average), the reduction from 2020/21 is down 22.5%. Incidents have fluctuated during this latest period with the start of the year being above the 5-year average while from September onwards incidents were around or below average. Around 18.3% of incidents resulted in a crime report being raised. From available data it is estimated that youths were involved in approximately 12.5% of ASB incidents.

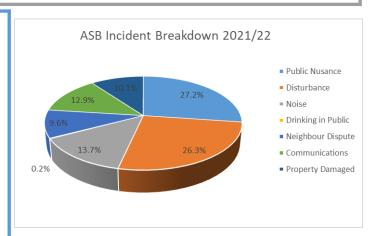
The number of ASB tickets issued has increased by over 45% to 125 on 2020/21 but remained significantly below the 5-year average. The majority of tickets were issued for breach of the peace (86) and street drinking offences (18).

### **Local Action/Context:**

It should be borne in mind that last year was not a 'normal' year due to the COVID pandemic with various lockdown, restrictions and limitations on everyday life. With new legislation introduced in response to the COVID-19 pandemic there was a significant increase in calls as a result, relating to breach of the guidelines with more people spending time at home during this period.

We continue to work with the Community Safety Partnership team at SAC as well as other local registered landlords to identify and target those involved in Anti-Social Behaviour. In partnership, we continue to pro-actively tackle anti-social behaviour associated with disorder, for example;

- Safer shores.
- Easter and Summer action plans . Joint patrols with CSP and Youth workers.
- Op Inver to tackle the night-time economy.
- SAC funded quad bikes patrols to access hard to reach areas.
- Campus officers inputs.
- Information sharing with SAC for neighbour disputes and/or noisy parties .
- Joint visits between Local officers and SAC Housing .
- 8 weekly meetings with Local elected members to ascertain community feedback.
- Use of proactive patrols during shift overlaps in Wallacetown and other hotspots.
- Intelligence led focussed weeks of action on known areas . Wallacetown 17 persons arrested/charged. May 2022
- Supporting Youth café such as Café Z in Girvan and the Arc in Prestwick



Source: taken from STORM data extracted through ScOMIS

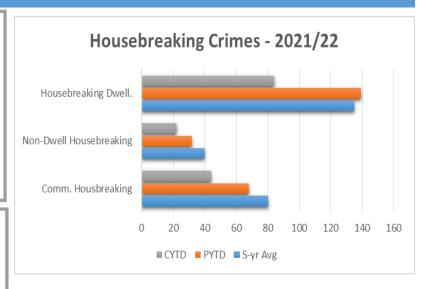
## **ACQUISITIVE CRIME—Housebreaking/Fraud**

## **Analytical Context:**

Overall housebreaking crimes decreased during 2021/22 by 42.1%, with all types of crimes showing lower numbers in South Ayrshire. Levels of crime at year end were significantly below the 5-year averages with commercial housebreakings recording the biggest decrease. Detection rates showed that overall there was a decrease compared with the previous year. This is due to a decline in the detection of crimes at domestic properties (down 11.2%) and Commercial premises (down 7.6%).

Examination of the housebreaking to dwelling houses shows the months of March, and May and then again in July - recorded the highest numbers of crimes whilst January and February saw the lowest levels of crimes.

In terms of Fraud there has been an upward trend in recent years, particularly as more people use online means to shop, bank and communicate. In total at year end there were 267 crimes which is up 63.4% on the 5-year average. Detection rates remained low at 20.2%, this is primarily due to the difficulties in obtaining detections for online fraud type crimes.



Source: Taken from Police Scotland Bulletin Data

## **Local Action/Context:**

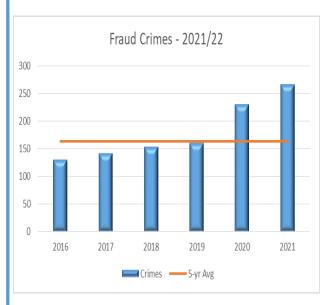
Housebreaking continues to drop with the biggest decrease being housebreaking to commercial premises.

Housebreakings continue to be reviewed daily to ensure any evidential opportunities are identified, including the use of scene of crime examinations to maximise all investigative opportunities for detection and apprehension of offenders. Our Detective Chief Inspector has taken a pan Ayrshire approach to reviewing housebreakings and the way in which we respond to identify all opportunities to prevent them and increase detections of domestic housebreakings.

#### Fraud

Even though fraud is not a violent crime it can be very distressing to the victims who can find themselves in financial difficulties as a result of this crime. Accordingly, efforts continue to provide all necessary support to victims, as well working in partnership to prevent these crime occurring in the first instance. Fraud over the phone seems to be the most frequent MO Nationally. Local PPT officers ID perpetrators earlier this year under Op Hatpin which saw 3 persons arrested. Op Hatpin was a national operation the started in South Ayrshire and on based on there work a national network was disrupted.

Preventative work on radio, newsprint, posters and Social media continues to raise awareness. The banking protocol between high street banks and Local policing remains in place and is being used to good effect.



## **ACQUISITIVE CRIME—Robberies**

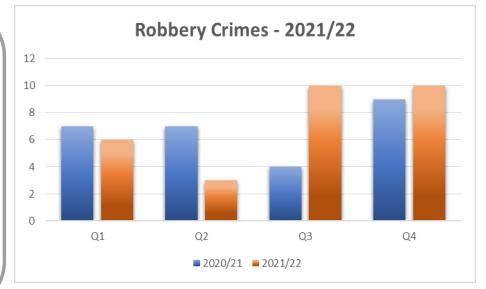
## **Analytical Context:**

There were 30 Robbery type crimes (10 were Assault with intent to Rob crimes) committed within South Ayrshire compared with 27 last year and a 5-year average of 28. The year end detection rate was 70.0%. The spike in October this year was partly due to four crimes committed by two individuals in the Wallacetown area of Ayr on the 28<sup>th</sup> and 29<sup>th</sup>.

The majority of robberies occurred in public space (n=19) primarily on the street with three occurring within shop premises. Robberies were more prevalent on Thursdays and Sundays and generally peaked between 1000hrs and 1500hrs and again from 2100hrs and 2259hrs. From confirmed data we know that at least 11 robberies involved an offender known to the victim.

Over half of the crimes involved the use of a weapons with knives and glass/bottles most commonly utilised.

Mobile phones and cash were the most frequently targeted items.



Source: Taken from Police Scotland Bulletin Data

### Local Action/Context:

Tackling violence remains a priority for local policing. South Ayrshire Officers continue to play a role alongside partner agencies in the Community Re-integration meetings with HMP to reduce the likelihood of re-offending. This is particularly relevant in the case of those who have previously committed the crimes of robbery and assault with intent to rob. Alongside identifying risk and support measures, local action and referrals to mitigate re-offending is prioritised. This has been cross-pollinated with the "looking out for you" initiative, with individuals being referred to the partnership initiative so as to maximise opportunities for providing a more participative approach to crime prevention and wellbeing.

There has only been one repeat victim during this reporting period and there have been no repeat offenders. As can be seen that associations between victims and offenders have been confirmed in 11 instances. Challenges exist in relation to some victims and witnesses who fail to fully engage with police and it is believed that offenders are known to victims in more instances, however this cannot be confirmed.

A large percentage of the robberies continue to be amongst associates and all incidents continue to be investigated by our Criminal Investigation department.

Preventative measures continue, including those known offenders subject to bail conditions are subject to routine checks to ensure they are complying with their conditions, any issues identified during these checks can be escalated to the relevant agency.

## **COMMUNITY WELLBEING**

#### YOUTH ENGAGEMENT

We continue to be innovative in our approach to deliver targeted police inputs and interventions to support young people, working with partners from South Ayrshire Active Schools, South Ayrshire Woman's Aid and SAC Thriving Communities to name a few, and focus where necessary on young people most at risk of involvement in Anti-social behaviour and criminality.

Campus officers and local policing have supported young people whom they have nominated to participate in the 'Targeted Approach to Young People' Xtra Project developed by SAC Community Safety by assisting in the deliverance of the programme to direct key young people to positive destinations over the next couple of years where otherwise the outcome would detrimental to their health and wellbeing.

Local policing highlighted an increase in reports of anti-social behaviour and a concerning decline in behaviour of young people at key locations including the River Doon, Fullarton Woods, Old Prestwick and St Cuthbert's Golf Course. Campus officers and locality policing from the respective areas conducted joint patrols with SAC Community Safety Officers to identify key individuals involved. A full ASB plan that was used at Easter is now in place for the summer 2022.

Programmes have been delivered to young people identified or are deemed at immediate risk of involvement in criminality due to behaviour or associations including Bushcraft, Pitchin Football programme and Positive Pathways. Through the deliverance of these programmes we continue to provide key messages to young people to deter them from involvement in anti-social behaviour and have noted an increase in attendance at school by those who have been involved.

#### Wallacetown

The Ayrshire Police Community Wellbeing Unit along with Local officers and SVRU are in a pilot partnership approach to building a better community in this area. We aim to build a better relationship with partners and the community by embedding our dedicated officers at the heart of this community. This will assist with identifying those who are disadvantaged through drug and alcohol addiction and liaising with partners who are also embedded in the community as part of the pilot to support them. Building relationships with partners and the community will lead to an increase in intelligence and assist us to detect and deter offenders and disrupt those involved in the supply of drugs whilst along with partners supporting them to make positive life choices. To assist in our joint commitment in the effort to reduce drug related deaths Naloxone will be delivered to all Ayrshire officers in late 2022.

During this period we also provided support to a number of third sector groups and charities including Oshay's FASD (Foetal Alcohol Spectrum Disorder) who we provided funding to support them to establish and promote their services through their new premises in Ayr, a hub for those in our community who have been diagnosed or suspected to have FASD and their families. With our support we will continue to support them through signposting those in need of their services.

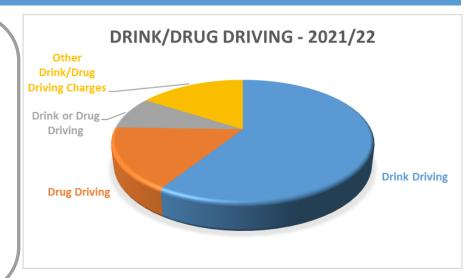
## **ROAD SAFETY—Drink/Drug Driving**

## **Analytical Context:**

The introduction of the legislation in relation to Drug Driving came into effect in October 2019 and therefore there can be no direct comparison with 5 year averages. However the figures for the last two years within South Ayrshire show a slight decrease this year from 148 offences to 139 recorded during 2021/22.

It is notable from the chart opposite that drink driving continues to be the most perpetrated crime. Compared with the previous year the number of solely drink driving charges has increased by around 39%. Charges involving just Drug Driving have halved year on year.

Ayr shows the greatest volume of crimes with the town centre as well the areas around the main roads recording a number of offences. The A77 around Monkton shows a number of detections as well as in the Maybole area. Proactivity within these areas will influence where higher numbers of crimes are detected.



Source: Taken from Police Scotland Bulletin Data

## **Local Action/Context:**

The implementation of Section 5(A) of the Road Traffic Act 1988 and the arrival of "Medacx" Drug wipes has provided a valuable additional tool for road policing officers to stop and test those persons who are suspected of using either cocaine or cannabis (or both) whilst driving.

Road Safety remains a key priority in South Ayrshire with activity of both Road Policing and Divisional resources targeted towards the outcomes set in the Scottish Government Road Safety Framework – 2020 – 2030. An initiative using Special constables to target known hotspot brought to our attention by elected members, members of the public or community groups has had significant results in influencing driver behaviour. More activity of this kind is planned for the 2022/23 period

Within the parameters of this is the ongoing determination to reduce casualties on the road and impact and disrupt those who use the road illegally in respect of criminal activities, and whilst disqualified and under the influence of drink and drugs, National Calendar of Activity which allocates specific periods to target areas such as Speeding, Insurance and Drink and Drug offending. In addition, officers have been encouraged to engage with vulnerable groups such as cyclists, pedestrians and older drivers to educate against the dangers of using roads whilst not always equipped to do so. Campaigns such as these are supported by Safer Scotland Media Campaigns, literature and other forms of messaging.

## **ROAD SAFETY—Speeding**

## **Analytical Context:**

The number of individuals being stopped for Speeding within South Ayrshire increased resulting in more crimes detected than in 2020/21, although this remained below the 5-year average.

Road Policing Unit will often carry out initiatives in specific areas based on information from local communities and Elected Members, which may influence where these offences occur.

There was an increase in the number of road accidents within South Ayrshire this year, which led to increased demand on Road Policing resources. Fatal accidents have increased from 2 to 6, while accidents where people were seriously injured increased from 30 to 38.



Source: Taken from Police Scotland Bulletin Data

## **Local Action/Context:**

Drivers travelling at excessive speeds and not paying close attention to the road conditions are the main contributory factors in fatal and serious injury collisions on the roads. The priority of addressing these issues is part of the daily business of South Ayrshire policing, supported by the Ayrshire Road Policing Department.

Locally, officers have listened to the community and spent time in areas such Monkton and Ballantrae along with the M77 and A77 Trunk routes to target speeding drivers and HGV's using routes without due care. Speeding checks across numerous areas in South Ayrshire ensure enforceable penalties are implemented to protect pedestrians and meeting the needs of local people. After discussion with Elected members there was a focus in January , February and March on speeding using a combination of Road Policing , local officers and Special constables to influence driver behaviour and support the communities concerns — A total of 273 offences were detected 2021/2022.

Reductions in detections for mobile phones and seat-belts is something that is noticeable in many areas and is in part attributable to improvements in technology in modern vehicles. It is however clear that offenders who use mobile phones and place themselves and others at risk are still evident and officers are encouraged to take the necessary enforcement action.

### **Confidence in police**

#### **User Experience - Current Position**

The information in the table below shows the level of User Satisfaction to the end of November 2021 for the whole of Ayrshire and is not specific to South Ayrshire. The total sample size for Ayrshire was 1,070 respondents which averages 89 per month.

Questions (At a glance)	Apr-21	May-21	Jun-21	Jul-21	Aug-21	Sep-21	Oct-21	Nov-21	Dec-21	Jan-22	Feb-22	Mar-22	YTD	Force
Q1: Ease of Contact? (% Easy and	75%	81%	70%	71%	67%	70%	71%	75%	73%	81%	78%	78%	74%	73%
Q2 - Being provided with the appro-	70%	69%	55%	61%	62%	68%	68%	70%	64%	74%	74%	78%	68%	65%
Q3 - Overall Satisfaction? (% Satisfied or Very Satisfied)	75%	74%	55%	65%	67%	67%	70%	74%	64%	74%	77%	85%	71%	68%

#### **Your Police Survey**

	How Safe do you feel in your local area?			Male		Fema	Total Respond-		
		Very Safe	Safe	Total	Very Safe	Safe	Very Safe	Safe	ents
ΙŪ	JD	22.49%	63.01%	85.50%	25.00%	60.64%	21.38%	64.80%	538

l	Concern About Crime			Ma	ale	Fem			
l		Increased a	Increased a		Increased a	Increased a	Increased a	Increased a	<b>Total Respond-</b>
l		Lot	Little	Total	Lot	Little	Lot	Little	ents
	UD	18.06%	27.93%	45.99%	14.97%	25.13%	19.41%	30.59%	537

#### **COMPLAINTS AGAINST THE POLICE**

#### COMPLAINT CASES AND ALLEGATIONS RECEIVED

	ΤΟΤΔ	J COMP	I AINT CASES	TOTAL	NUMBE	R OF ALLE-
	TOTAL COMPLAINT CASES  RECEIVED			GATIONS RECEIVED		
	YTD	LYTD	% Change	YTD	LYTD	% Change
U DIVISION	300	368	-18.5%	537	638	-15.8%
South Ayrshire	78	97	-19.6%	170	182	-6.6%

YTD figures in South Ayrshire show complaint cases are down by 19.6% and total number allegations down by 6.6% - similar trend in the whole of Ayrshire.

#### **BREAKDOWN OF ON DUTY ALLEGATION TYPES**

	As-	Corrupt	Discriminato-	Excessive	Incivility	Irregulari-	Neglect	Oppressive	Other-	Other –	Traffic	Unlawful/
	sault	practice	ry	force		ty in pro- cedure	of	Conduct/	criminal	non	Irregularity/	Unnecessary
			behaviour			cedure	duty	harassment		criminal	offence	Arrest or
												detention
South Ayr- shire	6	1	5	15	28	63	1	7	1	2	0	1

All complaints are assessed by the PSD and processed through established procedures. Processes include, where relevant or appropriate, engagement with COPFS Criminal Allegations Against the Police Division (CAAPD), PIRC and / or divisional senior leadership.

#### **South Ayrshire Council**

# Report by Assistant Director - People to Partnerships Panel of 28 June 2022

Subject: Local Performance Report: Scottish Fire and Rescue -

2021/22 Full Year Performance and Service Update

Report

#### 1. Purpose

1.1 The purpose of this report is to provide members of the Partnership Panel with information about the end-year performance of the Scottish Fire and Rescue Service in South Ayrshire.

#### 2. Recommendation

2.1 It is recommended that the Panel scrutinises the 2021-22 end of year performance report of the Scottish Fire and Rescue Service in South Ayrshire and provides feedback to the Local Senior Officer.

#### 3. Background

- 3.1 The Police and Fire and Rescue Reform (Scotland) Act 2012 created a national police force and a national fire and rescue service. The implications of the legislation for local authorities are that the Council will:
  - Comment on SPA and SFRS Strategic Plans;
  - Contribute to the preparation of the local plan for police and local fire and rescue plan and approve the plans;
  - Monitor the delivery of police and fire and rescue functions in the area and make recommendations for improvement; and
  - Provide feedback to the Local Police Commander and the Fire and Rescue Service Local Senior Officer.
- 3.2 The <u>Local Fire Plan for South Ayrshire</u> was agreed at Leadership Panel on 19 June 2019. Performance is reported twice yearly and this report relates to the end of year performance.

#### 4. Proposals

4.1 The Local Senior Officer, Ian McMeekin, has provided the performance report (attached as Appendix A) and management information report (attached as Appendix B) which Panel members are invited to scrutinise and provide feedback on. Service update information is also provided. The Local Senior Officer will be in attendance at the Panel meeting to discuss both the performance information and the update information.

#### 5. Legal and Procurement Implications

- 5.1 There are no legal implications arising from this report.
- 5.2 There are no procurement implications arising from this report.

#### 6. Financial Implications

6.1 Not applicable.

#### 7. Human Resources Implications

7.1 Not applicable.

#### 8. Risk

#### 8.1 Risk Implications of Adopting the Recommendations

8.1.1 There are no risks associated with adopting the recommendations.

#### 8.2 Risk Implications of Rejecting the Recommendations

8.2.1 If the recommendation is rejected then there is a risk that the Council is considered to not have discharged its responsibility under the Police and Fire and Rescue Reform (Scotland) Act 2012 in terms of scrutinising local performance.

#### 9. Equalities

9.1 The proposals in this report allow scrutiny of performance. The report does not involve proposals for policies, strategies, procedures, processes, financial decisions and activities (including service delivery), both new and at review, that affect the Council's communities and employees, therefore an equality impact assessment is not required.

#### 10. Sustainable Development Implications

10.1 Considering Strategic Environmental Assessment (SEA) - The proposals in this report do not represent a qualifying plan, programme, policy or strategy for consideration for SEA. There exists therefore no obligation to contact the Scottish Government Gateway and no further action is necessary. An SEA has not been undertaken.

#### 11. Options Appraisal

11.1 An options appraisal has not been carried out in relation to the subject matter of this report.

#### 12. Link to Council Plan

12.1 The matters referred to in this report contribute to Commitments 1 and 6 of the Council Plan: Fair and Effective Leadership/Leadership that promotes fairness; and A Better Place to Live/ Enhanced environment through social, cultural and economic activities.

#### 13. Results of Consultation

13.1 There has been no consultation on the content of this report which relates to performance of an external organisation.

Person to Contact Kevin Anderson, Service Lead - Policy, Performance and

**Community Planning** 

County Buildings, Wellington Square, Ayr, KA7 1DR

Phone 01292 612982

E-mail kevin.anderson@south-ayrshire.gov.uk

Date: 15 June 2022



**South Ayrshire Performance Report 1st April 2021 - 31st March 2022** 



Working together for a safer Scotland



### South Ayrshire Performance Report

#### **Table of Contents**

Local Fire and Rescue Service Plan Priorities	3
South Ayrshire Activity Summary	4
Domestic Safety - Accidental Dwelling Fires	5
Domestic Safety - Accidental Dwelling Fire Casualties	6
Unintentional Injury and Harm	7
Deliberate Fire Setting	8
Non-Domestic Fire Safety	9
Unwanted Fire Alarm Signals	10
Prevention & Protection	11
Retained Duty System	11

#### Local Fire and Rescue Service Plan Priorities

The Local Fire and Rescue Service Plan has been developed to set out the priorities and objectives within South Ayrshire and allows our local authority partners to scrutinise the performance outcomes of these priorities. We will continue to work closely with our partners in South Ayrshire to ensure we are all "Working Together for a Safer Scotland" through targeting risks to our communities at a local level.

The plan has been developed to complement key partnership activity embedded across South Ayrshire's Community Planning Partnership. Through effective and co-ordinated partnership working we will seek to deliver continuous improvement in our performance and effective service delivery in our area of operations.

The Local Fire and Rescue Plan for South Ayrshire identified six areas for demand reduction and is subject to regular monitoring and reporting through the Partnership Panel. A summary of the priorities and current activity is detailed below with further detail and analysis contained within this performance report.

	Accidental Dwelling Fires	Accidental Dwelling Fire Casualties	Unintentional Injury and Harm	Deliberate Fire Setting	Non-Domestic Fire Safety	Unwanted Fire Alarm Signals
Ayr East	8	3	5	14	2	50
Ayr North	17	2	9	94	8	94
Ayr West	12	1	7	27	5	142
Girvan & South Carrick	8	0	12	6	7	101
Kyle	9	2	10	30	1	50
Maybole, North Carrick & Coylton	3	0	6	25	4	87
Prestwick	7	0	6	49	5	55
Troon	5	1	6	62	1	46
Total Incidents	69	9	61	307	33	625
Year on Year Change 3 Year Average Change 5 Year Average Change	-6%	-10% -17% -8%	• 27% • -22% • -10%	<ul><li>13%</li><li>7%</li><li>5%</li></ul>	<ul><li>74%</li><li>△ -1%</li><li>△ -1%</li></ul>	<ul><li>♦ 8%</li><li>△ -4%</li><li>△ -1%</li></ul>

#### About the statistics within this report

The activity totals and other statistics quoted within this report are published in the interests of transparency and openness. They are provisional in nature and subject to change as a result of ongoing quality assurance and review. Because all statistics quoted are provisional there may be a difference in the period totals quoted in our reports after local publication which result from revisions or additions to the data in our systems. The Scottish Government publishes official statistics each year which allow for comparisons to be made over longer periods of time.



Activity levels have reduced by more than 5%



Activity levels have reduced by up to 5%



Activity levels have increased overall

### **South Ayrshire Delivery Activity Summary**



fires primary & secondary









false alarms





2,024 total number of incidents

















Home Fire Safety Visits Carried Out

817



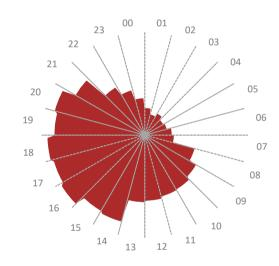
162 Fire Safety Audits Carried Out

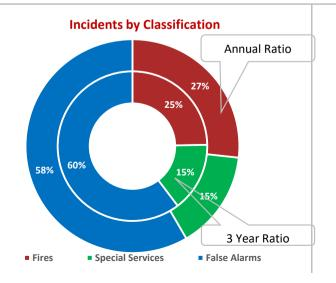


RDS availability 53.50%

#### **Activity by Time of Day**

Hour (am)	Total	Hour (pm)	Total
Midnight	53	Mid-day	94
1am	39	1pm	96
2am	31	2pm	128
3am	36	3pm	125
4am	31	4pm	139
5am	33	5pm	135
6am	39	6pm	139
7am	42	7pm	129
8am	74	8pm	133
9am	85	9pm	114
10am	90	10pm	80
11am	91	11pm	67





#### Top 15 Incident Types by % of Total Incidents



### **Domestic Safety - Accidental Dwelling Fires**

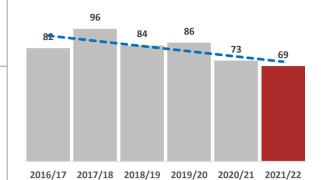





3 Year Average -6%

5 Year **Average** -3%

#### **Accidental Dwelling Fires to Date**



#### **Accidental Dwelling Fires by Ward Area**



#### **Severity of Accidental Dwelling Fires**

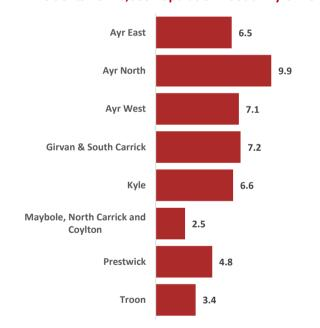


**No Firefighting Action** 

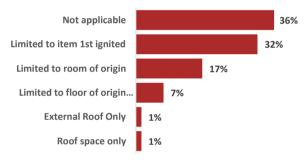
**Direct Firefighting** 

42% 32%


#### Incidents Per 10,000 Population - South Ayrshire



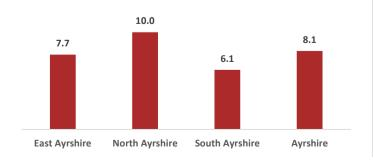
#### **Extent of Fire Damage**



#### **Automatic Detection & Actuation**



#### Incidents Per 10,000 Population - Ayrshire



#### **Human Factors**




### **Domestic Safety - Accidental Dwelling Fire Casualties**



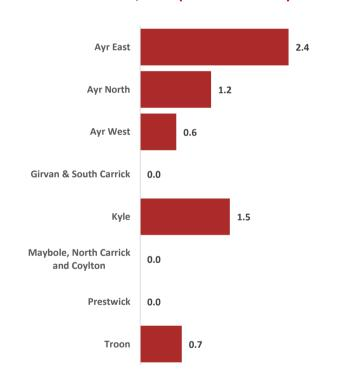
#### **Performance Summary**

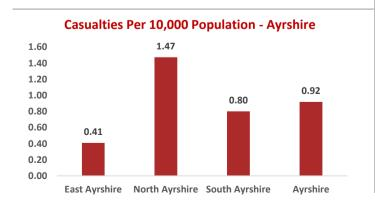
Year on	3 Year	5 Year
Year	Average	Average
-10%	17%	-8%

#### Fire Casualties by Ward Area

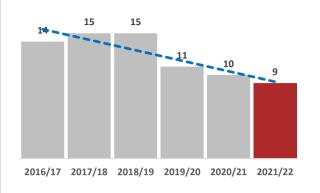


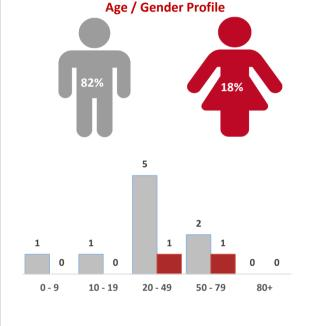
#### Casualties Per 10,000 Population - South Ayrshire





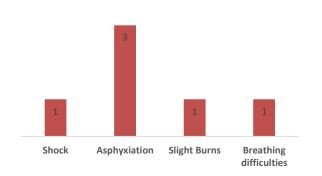
#### **Accidental Dwelling Fire Casualties Year to Date**







**Extent of Harm** 




### **Unintentional Injury or Harm**

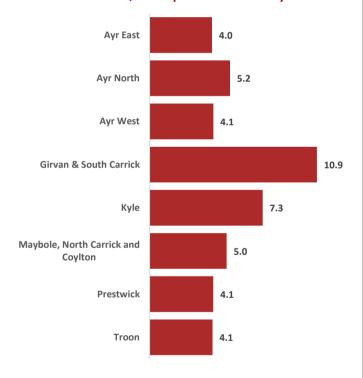


#### **Performance Summary**

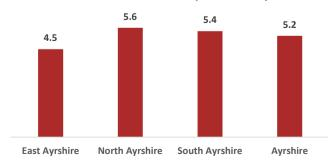
#### **Non-Fire Casualties by Ward Area**



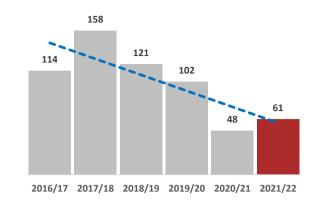
#### Casualties Per 10,000 Population - South Ayrshire

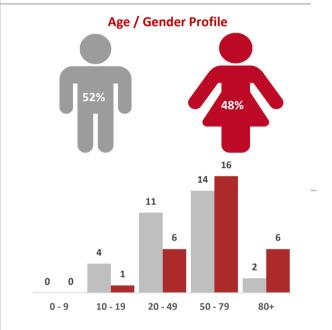


#### Non-Casualties Per 10,000 Population - Ayrshire



#### **Special Service Casualties Year to Date**













### **Deliberate Fire Setting**

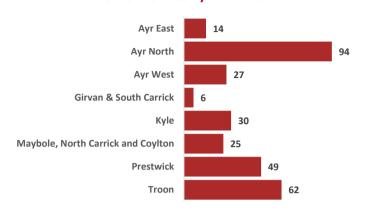


#### **Performance Summary**

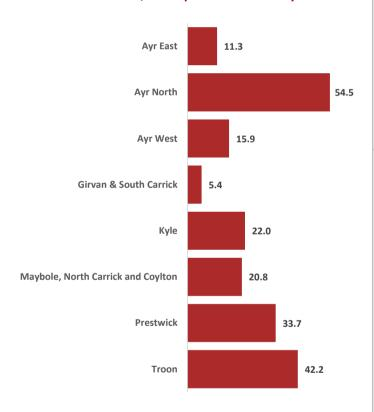
Year on 3 Year 5 Year
Year Average Average

13% ◆ 7% ◆ 5%

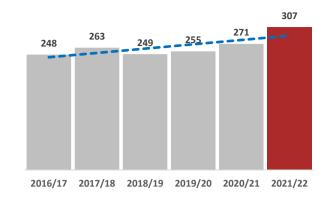
#### **Deliberate Fires by Ward Area**



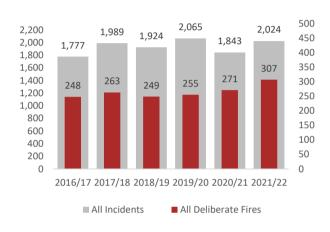
#### Incidents Per 10,000 Population - South Ayrshire



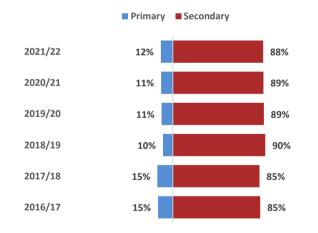
#### **Deliberate Fires Year to Date**



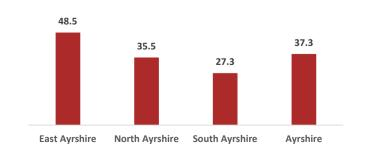
#### **Deliberate Fires Compared to Operational Activity**



#### **Deliberate Fires by Classification**



#### Incidents Per 10,000 Population - Ayrshire



#### **Secondary Fire Ratio by Activity Type**



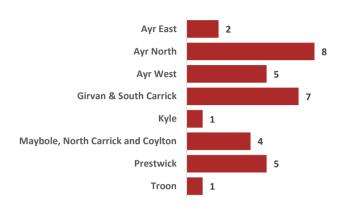
### **Non-Domestic Fire Safety**



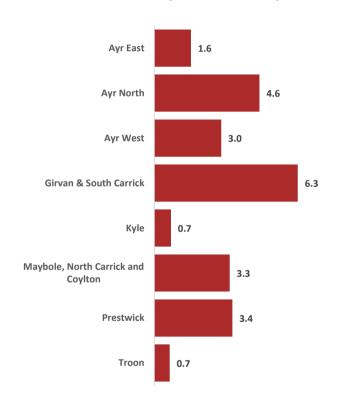
#### **Performance Summary**

Year on	3 Year	5 Year
Year	Average	Average
<b>^</b> 74%	1%	1%

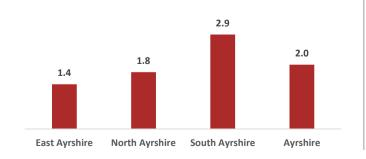
#### **Non-Domestic Fires by Ward Area**



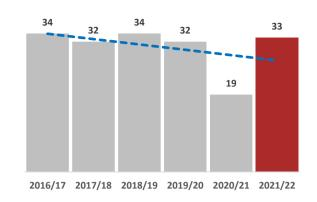
#### Incidents Per 10,000 Population - South Ayrshire



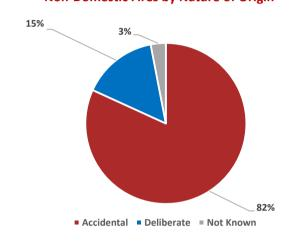
#### Incidents Per 10,000 Population - Ayrshire



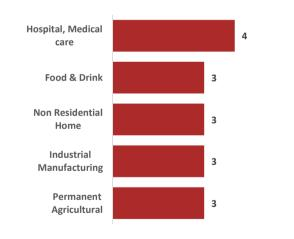
#### **Non-Domestic Fires Year to Date**



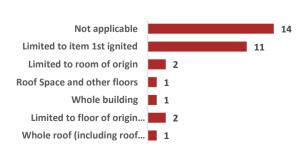
#### **Non-Domestic Fires by Nature of Origin**



#### **Non-Domestic Fires by Premises Type**



#### **Extent of Fire Damage**




### **Unwanted Fire Alarm Signals**



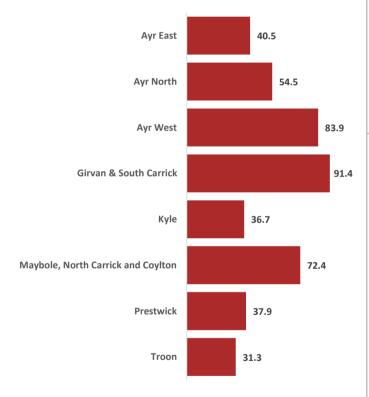
#### **Performance Summary**

Year on	3 Year	5 Year
Year	Average	Average
<b>A</b> 8%	4%	<u></u>

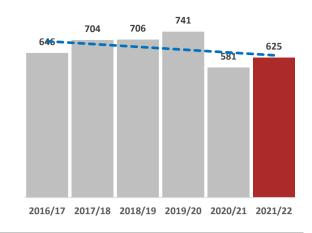
#### **Unwanted Fire Alarms Signals by Ward Area**



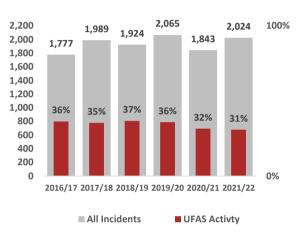
#### Incidents Per 10,000 Population - South Ayrshire



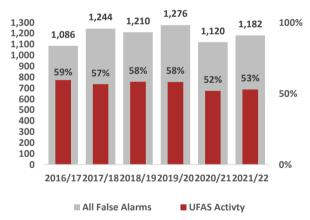
#### **Unwanted Fire Alarm Signals Year to Date**



#### **UFAS Percentage Against all Incidents**



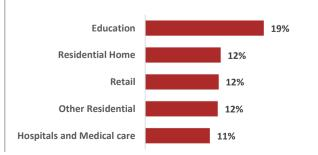
#### **UFAS Percentage Against all False Alarms**



#### Incidents Per 10,000 Population - Ayrshire



#### **Unwanted Fire Alarm Signals - Top 5 Premises**



### **Home Fire Safety Visits**

817
Home Fire
Safety Visits
Carried Out

Smoke Detectors Fitted During Home Fire Safety Visits

437

Percentage of High Risk Home Fire Safety Visits Carried Out Percentage of Visits Carried Out Following Attendance at an Incident

51%

21%

### **Fire Safety Audits**



Fire Safety
Audits Carried
Out
162

New Audits

Re-Audits

**74%** 

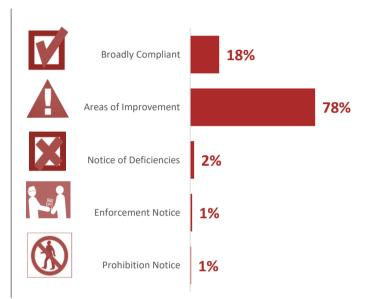
0%



Post Fire Audits 13%



Complaint Audits 5%



### **Retained Duty System**

Appliance Availability	Mon - Fri (08:00 - 18:00)	Mon - Thu (18:00 - 08:00)	Weekend (Fri 18:00 - Mon 08:00)	Total
Ayr	49.78%	80.33%	68.73%	66.96%
Maybole	60.10%	73.33%	56.41%	63.16%
Girvan	39.39%	65.65%	39.96%	48.37%
Colmonell	2.68%	69.87%	54.58%	44.23%
Troon - 1	63.32%	89.80%	81.38%	78.81%
Troon - 2	2.86%	39.76%	14.53%	19.48%
South Ayrshire	36.36%	69.79%	52.60%	53.50%
Ayrshire	70.18%	96.28%	90.41%	86.36%

Total Mobilisations	Total Time Deployed	No. of Personnel	Contracts
273	162:31:12	14	975%
346	252:57:10	12	950%
113	94:14:44	6	475%
36	33:27:50	6	500%
323	218:04:56	11	8.5

### **Glossary of Terms**

#### Term - What it means

#### **ADF**

Accidental Dwelling Fire

#### **CSET**

Community Safety Engagement Toolkit is a internal IT system used to record home fire safety visits and community safety activities

#### **FSET**

Fire Safety Experiential Training is a bespoke training programme developed by the Scottish Fire and Rescue Service in Ayrshire and delivered to community planning partners to raise awareness of fire safety within the domestic environment

#### **HFSV**

Home Fire Safety Visit

#### **PDIR**

Post Domestic Incident Response, a term used by Prevention and Protection Directorate to indicate actions taken following attendance at a fire or other incident in the home. PDIRs include amongst things the offer of a free follow-up home fire safety visit

#### **Primary Fires**

These include all fires in buildings, vehicles and outdoor structures or any fire involving casualties, rescues or fires attended by five or more appliances

#### **RDS**

Retained Duty System. Professional on call firefighters who may have other primary employment responsibilities outside the Fire and Rescue Service but respond to emergency calls within their local area as and when required

#### **RTC**

**Road Traffic Collision** 

#### **Secondary Fires**

These are the majority of outdoor fires including grassland and refuse fires unless they involve casualties or rescues, property loss or fire or more appliances attend. They include fires in single derelict buildings

#### **Special Service**

Calls to incidents which are not fires or false alarms such as RTCs, rescues, flooding, incidents involving hazardous materials or the provision of assistance to other agencies

#### **UFAS**

Unwanted Fire Alarm Signals. When an automatic fire detection and alarm system is activated as a result of anything other than an actual fire the activation is classed as a false alarm. If an attendance is made to such an event by the Scottish Fire and Rescue Service, then the event is recorded as an UFAS incident

# Fire casualties analysis report 2016-17 to 2020-21

(Casualties treated at scene or hospitalised)

**Appendix B** 





# Overview of the year

### For the period 2020-21

694 non fatal fire casualties





**30-49** year olds have the highest number of casualties

Cooking was the main cause of injuries in fires

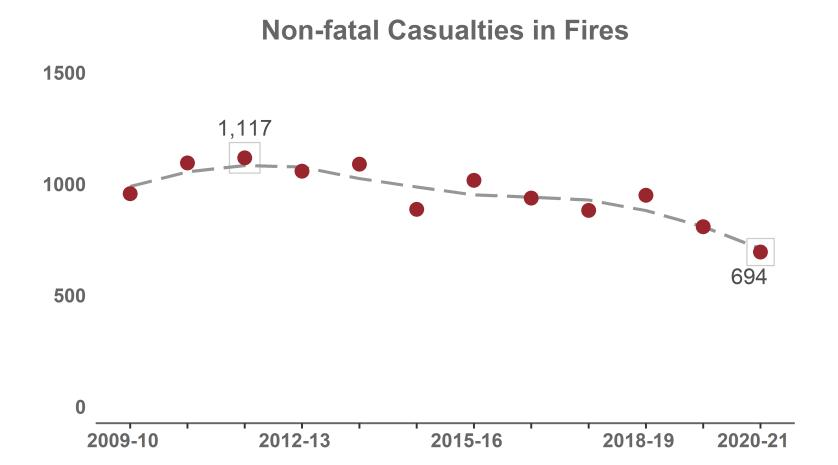




80% of fire casualties occurred in urban areas



## **Historical Context**



In 2020-21, there were 694 non-fatal fire casualties, down from 808 last year. This is the lowest number of non-fatal fire casualties on record.

Over the last ten years, there has been a 38% reduction in the number of non-fatal casualties.

Data from official fire and rescue statistics publication 2020-21



# **Location - Which LSO Areas had the most casualties?**

LSO Area	2016-17	2017-18	2018-19	2019-20	2020-21	Total ▼	
Glasgow City	139	153	149	136	112	689	689
Lanarkshire	96	119	137	91	97	540	540
City of Edinburgh	121	86	108	91	47	453	453
Aberdeen City, Aberdeenshire and Moray	76	87	89	90	70	412	412
Dundee, Angus, Perth and Kinross	79	70	67	68	58	342	342
Stirling, Clackmannanshire and Fife	91	61	76	52	46	326	326
East Renfrewshire, Renfrewshire and Inverclyde	62	54	73	54	67	310	310
East Ayrshire, North Ayrshire and South Ayrshire	68	57	70	47	58	300	300
Falkirk and West Lothian	55	63	65	45	46	274	274
Argyll and Bute, East Dunbartonshire and West Dunbartonshire	46	46	33	43	31	199	199
Midlothian, East Lothian and the Scottish Borders	45	43	36	43	29	196	196
Highlands	42	28	31	29	22	152	152
Western Isles, Orkney and Shetland Islands	8	8	4	15	6	41	41
Dumfries and Galloway	8	6	11	4	5	34	34
Total	936	881	949	808	694	4268	



### Location - Which LSO Areas had most casualties per population?

#### 2016-17 to 2020-21

LSO Area	Casualties per million population	
Glasgow City	431.5	431.5
Lanarkshire	356.1	356.1
Aberdeen City, Aberdeenshire and Moray	241.5	241.5
City of Edinburgh	234.8	234.8
Stirling, Clackmannanshire and Fife	168.8	168.8
Dundee, Angus, Perth and Kinross	142.4	142.4
East Ayrshire, North Ayrshire and South Ayrshire	110.9	110.9
East Renfrewshire, Renfrewshire and Inverclyde	108.8	108.8
Falkirk and West Lothian	93.8	93.8
Midlothian, East Lothian and the Scottish Borders	61.2	61.2
Argyll and Bute, East Dunbartonshire and West Dunbartonshire	56.5	56.5
Highlands	35.8	35.8
Dumfries and Galloway	5.1	5.1
Western Isles, Orkney and Shetland Islands	2.9	2.9



# Location - Scottish Index of Multiple Deprivation

2016-17 to 2020-21 Most deprive	d 🛑				Lea	ast depi
LSO Area	1	2	3	4	5	Total ▼
Glasgow City	450	126	55	33	25	689
Lanarkshire	259	149	62	41	29	540
City of Edinburgh	141	94	57	55	106	453
Aberdeen City, Aberdeenshire and Moray	71	94	97	91	58	411
Dundee, Angus, Perth and Kinross	143	91	47	49	12	342
Stirling, Clackmannanshire and Fife	131	73	42	59	21	326
East Renfrewshire, Renfrewshire and Inverclyde	169	67	29	24	21	310
East Ayrshire, North Ayrshire and South Ayrshire	155	59	42	26	18	300
Falkirk and West Lothian	74	95	62	29	14	274
Argyll and Bute, East Dunbartonshire and West Dunbartonshire	66	60	32	18	23	199
Midlothian, East Lothian and the Scottish Borders	21	66	65	34	10	196
Highlands	44	30	43	32	3	152
Western Isles, Orkney and Shetland Islands		6	29	6		41
Dumfries and Galloway	7	7	17	3		34
Total	1731	1017	679	500	340	4267
	41%	24%	16%	12%	8%	100%

41%
of all fire casualties occurred in the most deprived areas (SIMD quintile 1)



# Location - Urban, Small Town or Rural?

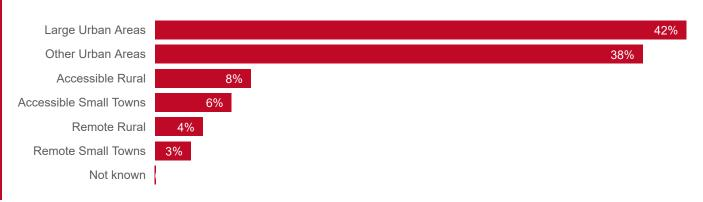
<b>Urban/Rural Classification</b>	2016-17	2017-18	2018-19	2019-20	2020-21	Total
						•

Large Urban Areas	397	367	405	333	276	1778
Other Urban Areas	360	335	361	298	278	1632
Accessible Rural	76	73	59	68	45	321
Accessible Small Towns	47	51	60	51	47	256
Remote Rural	31	37	36	33	23	160
Remote Small Towns	25	17	28	25	25	120
Not known		1				1
Total	936	881	949	808	694	4268

80% of all fire related casualties in 2020-21 occured in urban areas

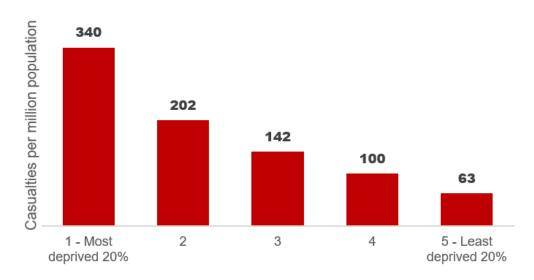
80% of all fire related casualties in the past 5 years occurred in urban areas

#### **Urban/Rural Classification (5 Years)**



# Location - Urban, Small Town or Rural?

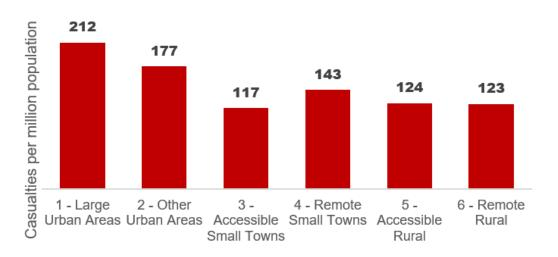
#### Rate of non fatal casualties by SIMD



The **most deprived** areas have the highest rate of casualties with **340** casualties per million population.

(Based on an 8 year average, charts taken from official statistics 2020-21)

# Rate of non fatal casualties by urban/rural classification



**Large urban** areas have the highest rate of casualties with **212** casualties per million population.

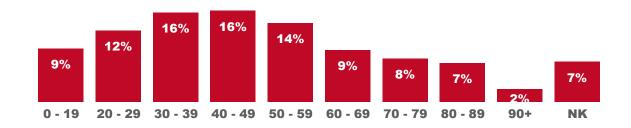
(Based on an 8 year average, charts taken from official statistics 2020-21)

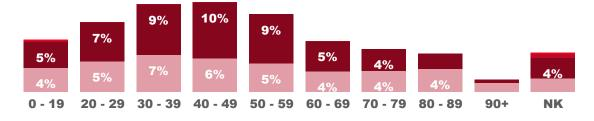


# Who's most at risk? Age and Gender

2016-17 to 2020-21

#### 2016-17 to 2020-21



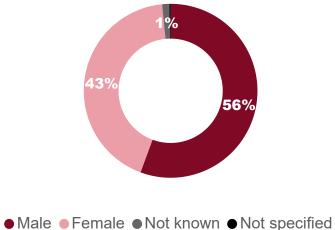


■ Female ■ Male ■ Not known ■ Not specified

Over the 5 year period **56%** of all casualties were **male**.

**30-49** year olds had the highest number of casualties **(32%)** 

Fiscal Year	Female	Male	Not known	Not specified	Total
2016-17	410	521	5		936
2017-18	378	493	9	1	881
2018-19	404	528	15	2	949
2019-20	347	442	12	7	808
2020-21	287	391	16		694
Total	1826	2375	57	10	4268





# Property types - Where did these casualties occur?

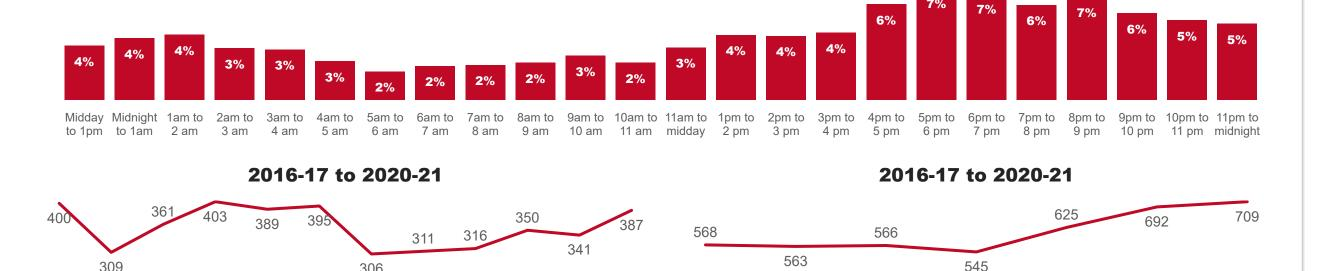
#### **Property types 2016-17 to 2020-21**



### When did these casualties occur?

306

#### 2016-17 to 2020-21



Mon Tue Wed Thu Fri Sat Sun



309

# Main location of fire start (Top 15)

Location of fire start	2016-17	2017-18	2018-19	2019-20	2020-21	Total ▼	
Kitchen	485	424	474	364	331	2078	56%
Bedroom	104	109	107	104	90	514	12%
Living room	92	87	81	112	85	457	11%
Other	36	61	72	44	45	258	5%
Corridor/Hall	36	41	38	27	16	158	3%
Bathroom/Toilet	15	15	23	9	8	70	2%
Engine	21	19	19	5	5	69	2%
Stairs	15	14	9	20	8	66	2%
Outdoor	3	10	14	13	18	58	1%
Under stairs (enclosed, storage area)	12	8	4	19	8	51	1%
External structures	6	4	12	11	9	42	1%
In open area next to housing	10	3	9	6	11	39	1%
Driver/Passenger area	12	8	6	6	6	38	1%
Garage	4	8	4	8	13	37	1%
Refuse store	6	7	9	7	7	36	1%



# What are the **causes** of these fires?

#### **Most Common Causes**

Cause	2016-17	2017-18	2018-19	2019-20	2020-21	Total ▼
Cooking - other cooking	235	211	197	174	127	944
Heat source and combustibles brought together deliberately	130	130	131	120	91	602
Cooking - chip pan/deep fat fryer	84	90	118	69	93	454
Combustible articles too close to heat source (or fire) - (and vice versa)	87	83	97	93	77	437
Careless handling - due to sleep or unconsciousness	60	54	55	51	52	272
Careless handling - due to careless disposal	62	68	61	39	30	260
Fault in equipment or appliance	51	43	61	50	38	243
Negligent use of equipment or appliance (heat source)	53	41	51	41	45	231
Overheating, unknown cause	23	30	36	40	22	151
Other	28	20	29	16	32	125
Faulty fuel supplies - Electricity	22	23	31	30	18	124
Accumulation of flammable material	10	24	22	29	9	94
Vehicle crash or collision	19	11	13	10	4	57
Careless handling - due to knocking over	10	13	7	9	16	55
Other intentional burning, going out of control	18	7	5	6	5	41
Suicide/attempted: setting fire to self	9	6	9	4	10	38
Faulty leads to equipment or appliance	9	8	5	8	1	31
Playing with fire (or heat source)	6	2	6	4	5	23
Faulty fuel supplies - Gas	6	5	1	4	4	20
Chimney fire	3	4	7			14
Natural occurrence	1	1	4	3	4	13



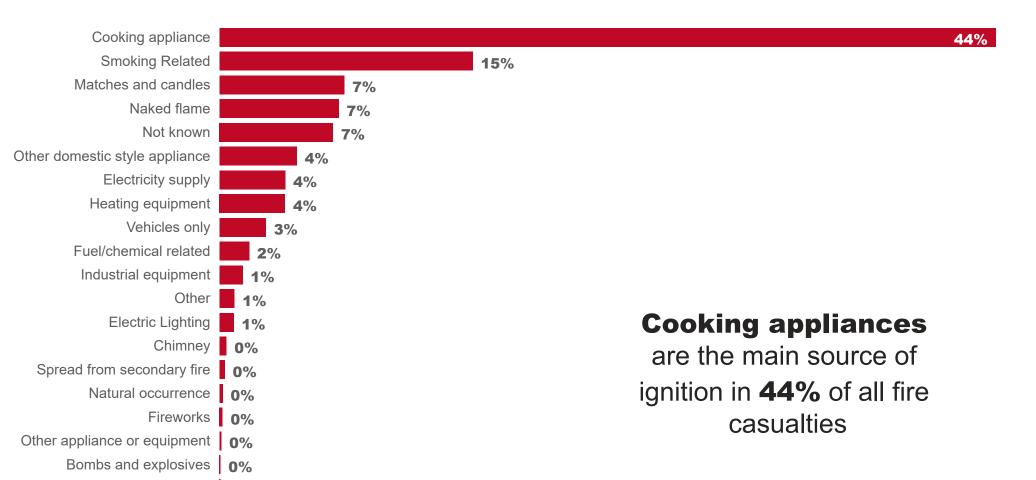






# What is the ignition source of these fires?

#### 2016-17 to 2020-21







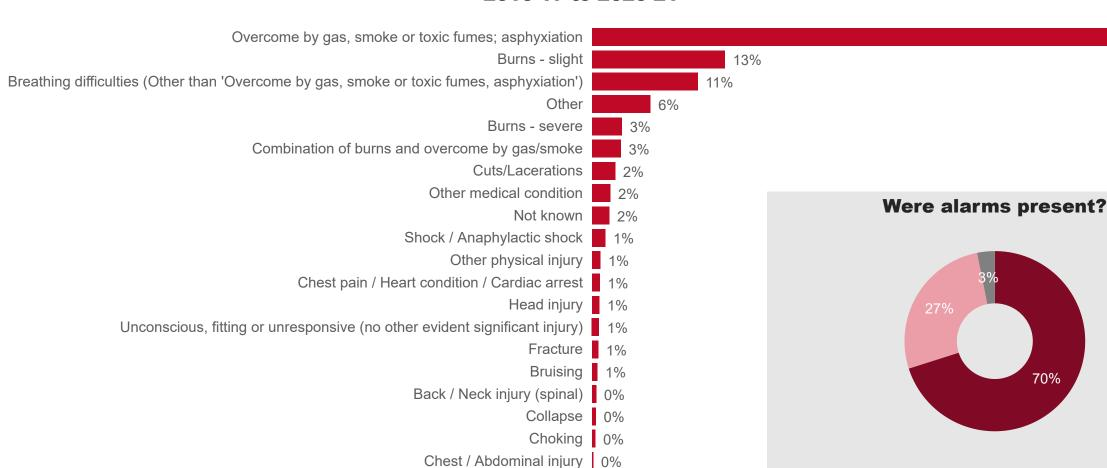




Office equipment 0%

# What is the **nature** of these injuries?

#### 2016-17 to 2020-21



Heat exhaustion 0%



56%

yes ono odon't know

### What are the **details** of these casualties?

759

729

#### **Severity Of Injury**

Total

Severity of injury	2010-17	2017-16	2010-19	2019-20	2020-21	iotai
First aid given at scene	413	412	420	367	287	1899
Victim went to hospital, injuries appear to be Slight	314	280	302	247	246	1389
Victim went to hospital, injuries appear to be Serious	56	59	48	49	50	262

736

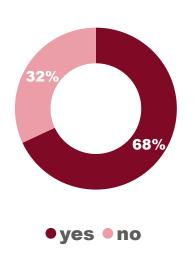
639

2016-17 2017-18 2018-10 2010-20 2020-21 Total

**55%** of casualties not attending hospital were given first aid

on scene

### Was oxygen provided to the casualty?



Role of Victim	2016-17	2017-18	2018-19	2019-20	2020-21	Total ▼	Percentage <b>*</b>
Resident/Occupant	766	736	747	673	594	3516	82.4%
Employee in workplace	37	31	49	34	18	169	4.0%
Not known	32	22	34	22	27	137	3.2%
Visitor	17	19	35	18	11	100	2.3%
Other	21	21	17	17	16	92	2.2%
Driver	24	18	18	17	10	87	2.0%
Passer by	17	10	20	15	10	72	1.7%
Firefighter on duty	14	18	16	8	6	62	1.5%
Passenger	8	5	10	4	2	29	0.7%
Other emergency service personnel		1	3			4	0.1%
Total	936	881	949	808	694	4268	100.0%

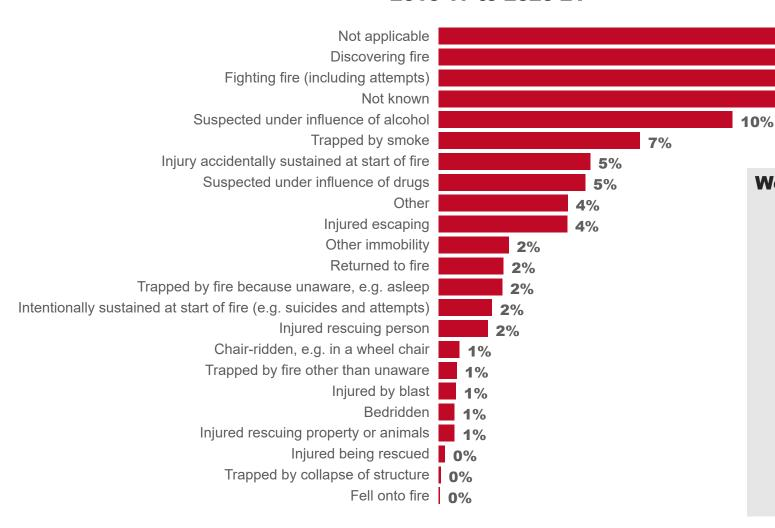
555

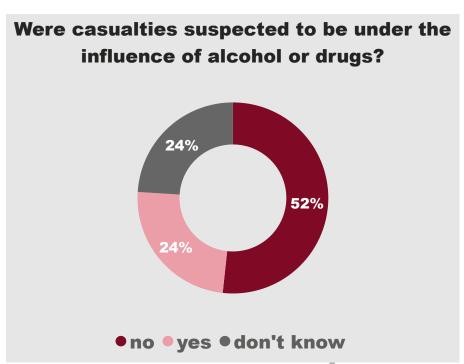
3418



### What are the circumstances of these casualties?

#### 2016-17 to 2020-21





18%

13%

11%

11%





Data visualisation produced by Business Intelligence Based on IRS data

BI@firescotland.gov.uk

**07 April 2022** 



#### **South Ayrshire Council**

# Report by Assistant Director - People to Partnerships Panel of 28 June 2022

Subject: Scottish Fire and Rescue – Draft Strategic Plan 2022-25

#### 1. Purpose

1.1 The purpose of this report is to ask members of the Partnerships Panel to consider and comment on the Scottish Fire and Rescue Services Draft Strategic Plan for 2022-25.

#### 2. Recommendation

2.1 It is recommended that the Panel scrutinises the Scottish Fire and Rescue Service's Draft Strategic Plan 2022-25 and provides feedback to the Local Senior Officer. Feedback from the Partnerships Panel will be incorporated into the Council's response to the consultation.

#### 3. Background

- 3.1 The Police and Fire and Rescue Reform (Scotland) Act 2012 created a national police force and a national fire and rescue service. The implications of the legislation for local authorities are that the Council will:
  - Comment on SPA and SFRS Strategic Plans;
  - Contribute to the preparation of the local plan for police and local fire and rescue plan and approve the plans;
  - Monitor the delivery of police and fire and rescue functions in the area and make recommendations for improvement; and
  - Provide feedback to the Local Police Commander and the Fire and Rescue Service Local Senior Officer.
- 3.2 The Draft Strategic Plan sets out the Scottish Fire and Rescue Service's broad ambitions for the next three years and the consultation runs from 9 May until 18 July.

#### 4. Proposals

4.1 The Local Senior Officer, Ian McMeekin, has provided a copy of the strategic plan (attached as Appendix 1) which Panel members are invited to scrutinise and provide feedback on. The Local Senior Officer will be in attendance at the Panel meeting to discuss the draft plan.

#### 5. Legal and Procurement Implications

- 5.1 There are no legal implications arising from this report.
- 5.2 There are no procurement implications arising from this report.

#### 6. Financial Implications

6.1 Not applicable.

#### 7. Human Resources Implications

7.1 Not applicable.

#### 8. Risk

#### 8.1 Risk Implications of Adopting the Recommendations

8.1.1 There are no risks associated with adopting the recommendations.

#### 8.2 Risk Implications of Rejecting the Recommendations

8.2.1 If the recommendation is rejected then there is a risk that the Council will not provide feedback on a key strategic document of a community planning partner.

#### 9. Equalities

9.1 The report is seeking feedback from Elected Members on a partners strategic plan. The report does not involve proposals for Council policies, strategies, procedures, processes, financial decisions and activities (including service delivery), both new and at review, that affect the Council's communities and employees, therefore a separate equality impact assessment is not required.

#### 10. Sustainable Development Implications

10.1 Considering Strategic Environmental Assessment (SEA) - The proposals in this report do not represent a qualifying plan, programme, policy or strategy for consideration for SEA. There exists therefore no obligation to contact the Scottish Government Gateway and no further action is necessary. An SEA has not been undertaken.

#### 11. Options Appraisal

11.1 An options appraisal has not been carried out in relation to the subject matter of this report.

#### 12. Link to Council Plan

12.1 The matters referred to in this report contribute to Commitment 6 of the Council Plan: A Better Place to Live/ Enhanced environment through social, cultural and economic activities.

#### 13. Results of Consultation

13.1 There has been no consultation on the content of this report which relates to performance of an external organisation.

**Background Papers** None

Person to Contact Kevin Anderson, Service Lead - Policy, Performance and


**Community Planning** 

County Buildings, Wellington Square, Ayr, KA7 1DR

Phone 01292 612982

E-mail kevin.anderson@south-ayrshire.gov.uk

Date: 15 June 2022



# Scottish Fire and Rescue Service Strategic Plan 2022-2025

## 1. INTRODUCTION

### We are delighted to introduce the Scottish Fire and Rescue Service (SFRS) Strategic Plan 2022-2025

As we approach our 10th anniversary in 2023, this is our fourth Strategic Plan and the first one that aligns to our *Long-Term Vision* for the Service which we published in 2021. In our Vision we set out our ambitions to be a progressive organisation, centred around people's needs, inclusive of all and better connected to our communities. This Plan marks the next steps towards realising that Vision. It also builds on our organisational *Values*, demonstrates our commitment to further modernising the Service by doing more for our communities and changing how we work. It further strengthens our approach to prevention while maintaining an excellent emergency response and addressing the repair and replacement challenges within our estate.

This Plan will deliver against the strategic priorities set out for the Service by the Scottish Government in the *Fire and Rescue Framework for Scotland 2022*. It comes at an important time for Scotland as we recover and learn lessons from COVID-19. In response to the pandemic and to help Scotland recover from its impacts, the Scottish Government has committed to:

- Developing a progressive, wellbeing economy for Scotland
- Building public services on a person-centred basis
- Addressing issues of systemic social and economic inequality
- Strengthening partnership working across public services

As a Service committed to the Christie reform principles, we will play our part in achieving these wider ambitions for Scotland. In producing this plan, we have ensured that our actions will support these priorities for Scotland as we work to improve the safety and wellbeing of our communities.

Although we pride ourselves on our ability to plan our services for a future Scotland, the pandemic has shown it is impossible to fully predict the future. As such, we have set out what we need to achieve over the next three years within this Plan. We also highlight some of the challenges we are faced with and the barriers we will need to overcome to achieve more for Scotland. We must address the problems of an ageing estate and operating systems that need upgraded. We also need to maintain an extensive fleet of vehicles and equipment that supports what we do, whilst taking steps to reduce our carbon consumption. We will have to achieve this by working more flexibly across the whole country. But to do so, we will require significant investment and sustained commitment over the next three years and beyond.

Finally, the commitments within this Plan are only possible because of the excellent work of all our people. They are truly inspirational and we would like to thank them all for everything they do for each other and the people of Scotland. We would also like to thank our partners and communities who we proudly serve and who support us in what we do.

# 2. WHAT IS THE STRATEGIC PLAN 2022-25?

The SFRS was established in April 2013. Since then we have produced strategic plans every three years to detail the activities we undertake to contribute to the safety and wellbeing of Scotland's communities, whilst keeping our firefighters safe.

This Strategic Plan outlines the high-level outcomes through which we will continually work towards our overall purpose, as outlined in the Fire and Rescue Framework for Scotland 2022: **'To work in partnership with communities and with others in the public, private and third sectors on prevention, protection and response to improve the safety and wellbeing of people throughout Scotland.'** 

<u>The Fire and Rescue Framework for Scotland 2022</u> also sets for us seven strategic priorities and we have a statutory duty to have regard to these when developing our Strategic Plan:

- Prevention and Protection
- Response
- Innovation and Modernisation
- Climate Change

- Effective Governance and Performance
- Partnership
- People

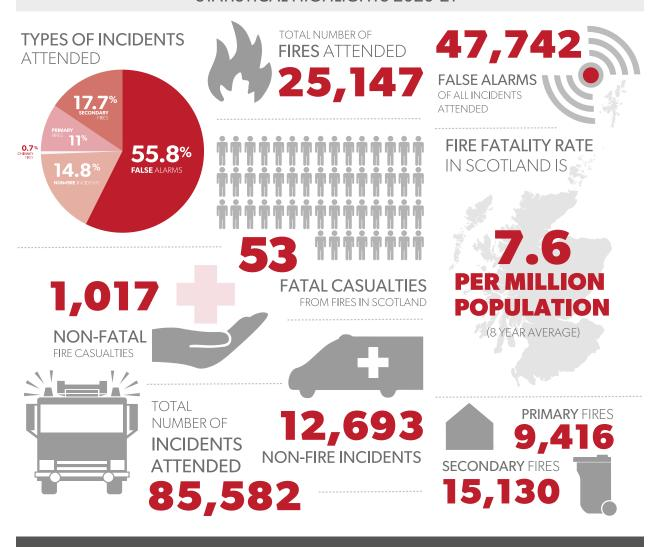
#### **SFRS Long-Term Vision**

As well as considering the Fire Framework, this Strategic Plan supports the achievement of our <u>SFRS Long-Term Vision</u>. Our Vision is an aspirational document which was shaped by our staff and stakeholders. It sets out our future direction and outlines where we want to be in ten years' time. This Plan outlines the next stage in that journey.

Our Plan has been developed with these important documents in mind, with our seven Outcomes complementing the strategic priorities of the Fire and Rescue Framework for Scotland. We have developed this Plan in consultation with our people, a range of our partners across the country and the people of Scotland.

# 3. HOW WE HELPED TO KEEP SCOTLAND SAFE DURING 2020/21

# INCIDENT STATISTICS STATISTICAL HIGHLIGHTS 2020-21



Full statistical publication - http://www.firescotland.gov.uk/about-us/fire-and-rescue-statistics.aspx

Enquiries contact: National.Statistics@firescotland.gov.uk

# 4. OUR SERVICE, OUR AMBITIONS FOR SCOTLAND'S COMMUNITIES

We are the fourth largest fire and rescue service in the world. Our key role will always be to respond to fires and other emergency incidents but we do much more than that. In communities across Scotland, you'll find us:

Promoting fire safety



Enforcing safety legislation



Responding to road traffic collisions



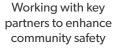
Dealing with structural collapse of building

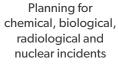


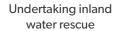
Responding to serious flooding

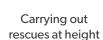


Responding to serious transport incidents



















We firmly believe that the best way to deal with any type of emergency is to try and stop it from happening in the first place. With a key focus on prevention, particularly in support of the most vulnerable members of society, we work with our partners across the country to deliver: crucial fire safety campaigns; prevention interventions; and work on a wide range of public safety initiatives that keep people and businesses safe. Because of this and because our firefighters, both wholetime and on call, are so valued within their communities, we have an ambition to develop our offer to Scotland. As we develop this offer we must ensure

that the facilities and equipment we use are of the highest standard. They need to be modern, purpose designed for the 21st century and safe for our people. This will help us retain those who currently work for us while attracting new people to help us become a more diverse organisation that reflects the communities of modern Scotland.

We will keep improving people's lives and the safety and wellbeing of the communities we serve; by reducing the risk from harm and working in collaboration with our partners and communities.

# 5. OUR OPERATING ENVIRONMENT FOR THE NEXT 3 YEARS

The delivery of this Plan will be influenced by the following challenges we face within our operating environment and how we will work to resolve them.

#### **Recovering and learning from COVID-19**

Throughout the pandemic, we adapted swiftly alongside our partners to provide life-saving and innovative services for our communities. The impacts of the pandemic are not over and will have a lasting effect on us, communities and businesses over the years ahead. It is imperative that we put key lessons we have learned from the pandemic into place to help us, and Scotland, fully recover.

#### **Flexibility**

Being a more flexible organisation was key to how we responded to the COVID-19 pandemic. We will maintain our agile and flexible approach to deliver what is required of us by our communities. This means avoiding a "one size fits all" mentality and approach so that we can respond to differing community needs appropriately.

#### **Service Modernisation**

We will develop our offer to communities as an emergency service based on a better understanding of changing risk and reshape the use of our resources and service activities. However, achieving more to support and safeguard our communities within existing resources will be our biggest challenge.

#### **Budgeting Responsibly**

Over the next three years we will face significant budgetary pressures in both our resource and capital budgets. We will be faced with high levels of inflation in the goods and services we need to purchase to deliver our services. We are likely to see challenges emerging for our people around the increased cost of living and the pressures this places on them and their households. We also face a significant and growing investment need in our estate which requires ongoing decarbonisation. Our buildings are ageing and many require substantial upgrading or replacement. Failure to invest in our estate will add further pressure to our resource budget as we increasingly spend more money to overcome the repair costs that come from an ageing set of buildings. We will

always balance our budget; we are required to do so by law. However, given these pressures we will need to make hard choices on timing and financial capacity as we modernise the Service whilst maintaining current financial sustainability and budgetary control.

#### **Climate Emergency**

The impacts of climate change will increase over time. We will have to respond to more weather-related incidents which will increase in intensity, impact and frequency and continue to ensure our firefighters are properly trained, equipped and supported in this.

#### **Demographic Change**

People are living longer and care will increasingly shift from institutional settings towards home-based care. This change will generate new demands as Scotland seeks to support our population to age well in safe and resilient communities, while we work to reduce the risk of fire and other forms of unintentional harm within homes. We will continue our crucial work with communities and our partners to prevent such harm from happening and develop our service offer in supporting the vulnerable members of Scotland's communities.

#### **Place**

We are a national service, delivered locally. We are committed to understanding the changing risks across the country and meeting community needs in ways that work best for them. We will support the wider public service reform agenda of adopting a place-based approach to how public services are designed and delivered. This will shape how we work to ensure that our communities are safer, stronger and more resilient.

#### Resilience

We play an important role helping communities become more resilient. Whether in safeguarding people and communities against the impacts of a pandemic, the effects of adverse weather events, dealing with the threat of terrorism and much more. There remains a vital need and a statutory duty for us to work with our communities and emergency service partners to prepare better to meet these threats as they evolve over time.

#### **People**

Ensuring the safety of our firefighters and ensuring the wellbeing of communities has always been at the heart of how we operate. This approach of putting people first remains at our core. We will continue to place a strong focus on meeting people's needs as we change how we work.

#### **Engagement and Empowerment**

To make good decisions you need to engage people in the decision-making process and empower them to make appropriate choices for themselves. We are committed to working this way, both with our own people and with our communities. This will help us

arrive at better decisions which will make us a stronger and more successful organisation.

#### **Managing Change**

We have and will continue to run large change projects across the Service. Projects can range from introducing new technology systems, undertaking large scale building projects, working with suppliers to develop new types of emergency response vehicles, to changing the ways we work. Throughout the duration of this Plan we will further improve how we manage projects to ensure their effective and efficient delivery.

As we proceed over the next three years we will continually revisit our assumptions about our operating environment and how any changes may impact on how we will work. The detail in the following sections outlines what we will achieve over the lifetime of this Plan. How we will do so will be set out, scrutinised and monitored through both our Annual Operating Plan and Change Plan by our Board and the wider public as we deliver on this Plan's ambitions.

## 6. OUR OUTCOMES

#### **OUTCOME ONE:**

Community safety and wellbeing improves as we deploy targeted initiatives to prevent emergencies and harm.

#### WHAT WE WILL DO

We firmly believe that preventing problems from arising is better than dealing with them when they occur. Our approach to prevention helps people, communities and the economy stay safe and enables us to support work addressing wider inequalities. As we did during the pandemic, we will continue to share data appropriately with our partners to protect the vulnerable in our communities. To support Scotland's' economy we will continue to enforce and provide advice around fire safety legislation to business owners in shops, offices, workshops and factories. We will further expand our prevention work to Scottish households and develop our prevention approaches to influence people's behaviours to help keep themselves safe and improve their wellbeing. We will build on the work with our partners to target education and safety initiatives to those who need it most, including the young and the vulnerable. We will develop our home fire safety visit programme to incorporate wider health and social care considerations and develop a coordinated approach to reducing unintentional harm throughout Scotland.

#### WHAT SUCCESS WILL LOOK LIKE IN THREE YEARS

By 2025 our prevention work will help individuals, communities, organisations and businesses feel more confident regarding safety within their homes, premises and localities. We will achieve this by:

- Refocusing our preventative activities to address issues of social, economic and health inequalities.
- Leading initiatives with our partners to appropriately share data and information.
- Leading initiatives to reduce unintentional harm in our communities.
- Working with communities, partners and

- stakeholders to produce and disseminate safety advice and information effectively.
- Improving community safety and wellbeing by working to encourage sustained behavioural change within households.
- Supporting business owners to protect Scotland's non-domestic buildings and premises.

#### **SUPPORTING OUR LONG-TERM VISION PRIORITIES**

- Prevention will be at the heart of our service delivery model as it evolves to meet Scotland's changing needs.
- We will be innovative in our use of technology, data and information to change how we work.
- Partnership working will be at the core of how we work.
- We will be driven by a deeper understanding of the needs of our communities.
- We will be a more environmentally sustainable organisation.

- Fire Safety Enforcement (Protection) Framework for Scotland 2021
- Community Safety Engagement Planning and Evaluation Policy and Procedure
- Communications and Engagement Strategy

#### **OUTCOME TWO:**

Communities are safer and more resilient as we respond effectively to changing risks.

#### WHAT WE WILL DO

We will apply the lessons learned from the COVID-19 pandemic to how we operate. We will continue our work to understand the changing risks within our communities and strategically decide how best to locate our operational resources based on where the greatest risks lie. We will deliver on the commitments made in our Operational Strategy, ensuring we have the right resources in the right places at the right times and further improve our on call service. We will have the best systems to direct our firefighting activities effectively and continue to ensure all our people have the right skills, training and equipment. We will continue to plan and respond with other emergency services to improve firefighter and public safety.

#### WHAT SUCCESS WILL LOOK LIKE IN THREE YEARS

By 2025 our effective emergency response will ensure communities remain safe. We will achieve this by:

- Building upon our knowledge of and responding to the changing risks and inequalities faced by our communities.
- Applying the lessons we have learned from COVID-19 to drive sustainable improvement in how we work.
- Training effectively and efficiently as a Service and with our partners to improve community safety.
- Providing the right technology and equipment to keep firefighters safe.
- Improving how we manage calls from the public and deploy our resources to emergency incidents.
- More efficiently responding to false fire alarm calls and improving road safety by reducing the number of blue light journeys we make to them.

#### **SUPPORTING OUR LONG-TERM VISION PRIORITIES**

- Prevention will be at the heart of our service delivery model as it evolves to meet Scotland's changing needs.
- We will be innovative in our use of technology, data and information to change how we work.
- Partnership working will be at the core of how we work.
- We will be driven by a deeper understanding of the needs of our communities.

- COVID-19 Recovery Plan
- Operational Strategy 2022-2032
- Asset Management Strategy 2019-2029
- Community Asset Register

#### **OUTCOME THREE:**

We value and demonstrate innovation across all areas of our work.

#### WHAT WE WILL DO

We will continue to embed innovation into how we work and operate. As we did throughout the pandemic we will work with others to seek innovative opportunities to drive change and improvement. We will further use our talent, partnerships and resources to develop and improve our systems, processes and performance. We will develop our first Innovation and Improvement Strategy which will set out how, as one of the largest fire and rescue services in the world, we will encourage and drive innovation across all areas of our work and help us make the best use of our resources, adapt to changing risks and drive good practice.

#### WHAT SUCCESS WILL LOOK LIKE IN THREE YEARS

By 2025 we will embrace innovative approaches to how we operate. We will achieve this by:

- Promoting and embedding a culture of innovation in the Service to develop new ways of thinking and working.
- Delivering new opportunities, partnerships and collaborations to improve both public and our peoples' safety and wellbeing.
- Developing and deploying new digital and other technologies to change how we work and to keep

- firefighters safe.
- Improving inter-departmental working and knowledge sharing across the Service.
- Implementing a new approach to undertaking research and development.
- Developing further innovative approaches to modernising our estate.

#### **SUPPORTING OUR LONG-TERM VISION PRIORITIES**

- We will be innovative in our use of technology, data and information to change how we work.
- Partnership working will be at the core of how we work.
- We will be driven by a deeper understanding of the needs of our communities.

- Innovation and Improvement Strategy
- Business Intelligence Strategy 2021-2024
- Digital Strategy
- Operational Strategy 2022-2023

#### **OUTCOME FOUR:**

We respond to the impacts of climate change in Scotland and reduce our carbon emissions.

#### WHAT WE WILL DO

We will further develop the resources needed to tackle the impacts of climate change and we will ensure that these are strategically located across the country. Our firefighters will remain fully trained and equipped to support communities in meeting extreme weather events. We will also make use of other local resources that are available to bolster our response during prolonged or widespread incidents. We will continue to work to reduce our own organisational impact on the environment by changing how we work, how we consume and manage energy and how we behave as we adapt to climate change. Reducing our carbon emissions is the first step in this journey. By 2045 we will become a carbon neutral organisation.

#### WHAT SUCCESS WILL LOOK LIKE IN THREE YEARS

By 2025 we will reduce our carbon emissions and continue to support our communities to tackle climate change. We will achieve this by:

- Ensuring our people continue to plan, are trained for and equipped to respond to climate change incidents.
- Working with partners to prevent fires, thereby reducing carbon released into the atmosphere.
- Strategically placing specialist resources in areas where there is a greater risk of flooding.
- Reducing our carbon consumption by investing in renewable technologies and reducing energy waste across the Service.
- Investing further in the greening of our fleet by acquiring zero emission vehicles where appropriate.
- Supporting staff to adopt changes and behaviour to support more environmentally friendly working practices.

#### **SUPPORTING OUR LONG-TERM VISION PRIORITIES**

- We will be innovative in our use of technology, data and information to change how we work.
- Partnership working will be at the core of how we work.
- We will be a more environmentally sustainable organisation.

- Carbon Management Plan 2020-2025
- Climate Change Response Plan 2045
- Energy and Carbon Strategy 2020-2030
- Wildfire Strategy
- Operational Strategy 2022-2032

#### **OUTCOME FIVE:**

We are a thriving organisation, use our resources responsibly and provide value for money to the public.

#### WHAT WE WILL DO

As a progressive organisation our Board will continue to provide robust scrutiny whilst governing responsibly and transparently. We will continue to collect and publish the right data to show how well we are performing, making this information available to the public in ways that are accessible and easy to understand. We will continue to manage our finances, physical and digital infrastructure, vehicles, equipment and supporting infrastructure responsibly and maintain them to the very best of our ability. In addition, as an emergency service and an organisation that is always learning and looking to improve, we will continue to focus on the effective management of risk, and the health, safety and wellbeing of our staff and members of the public.

#### WHAT SUCCESS WILL LOOK LIKE IN THREE YEARS

By 2025 we will continue to demonstrate how effective we are at managing and sharing our resources, and performing against our objectives and obligations. We will achieve this by:

- Remaining open and transparent in how we make decisions.
- Improving levels of Service performance whilst providing value for money to the public.
- Improving the use of data and business intelligence to support decision making.
- Proactively engaging with and providing more accessible information on what we do for the public and our stakeholders.
- Managing and maintaining our buildings, vehicles and wider infrastructure as well as we can.
- Managing further major change projects and organisational risks effectively and efficiently.

#### **SUPPORTING OUR LONG-TERM VISION PRIORITIES**

- We will be innovative in our use of technology, data and information to change how we work.
- We will be driven by a deeper understanding of the needs of our communities.
- We will be a more environmentally sustainable organisation.

- Asset Management Strategy 2019-2029
- Long Term Financial Strategy 2019-2029 (revised 2022/2023)
- Medium Term Finance Model 2023 2026
- Procurement Strategy 2021-2024

- Governance and Accountability Framework
- Carbon Management Plan 2020-2025
- Climate Change Response Plan 2045
- Energy and Carbon Strategy 2020-2030
- Communications and Engagement Strategy

#### **OUTCOME SIX:**

The experience of those who work for SFRS improves as we are the best employer we can be.

#### WHAT WE WILL DO

We will be the best employer we can be. As an aspirational employer, we will invest to attract and retain the best people to deliver our services to the public. Throughout the COVID-19 pandemic we had to work in more flexible and agile ways. Over the next three years we will embed those changes in how we work and use technology to make day to day tasks easier for our people. We will continue to improve our training to enable our people to develop and maintain their competencies and skills. We will improve our recruitment processes and make our roles more attractive to all members of our communities and develop our approach to youth engagement and employment further. We will continue to nurture an inclusive culture that values and welcomes everybody to be themselves at work. We will provide our people with the dignified work facilities that they deserve and we will work with our representative bodies to champion fairness, equality, partnership, engagement and respect for all. We will continue to be a Fair Work Employer, paying the Living Wage for all of our staff.

#### WHAT SUCCESS WILL LOOK LIKE IN THREE YEARS

By 2025 we will be an employer that demonstrates our commitment to our people. We will achieve this by:

- Continuing to work in partnership with our representative bodies to ensure the safety and wellbeing of the public and our people.
- Developing and deploying new and more agile ways of working to protect the safety, wellbeing, physical and mental health of our people.
- Providing the best training and development opportunities for all our people to ensure they have the right mix of knowledge and skills.
- Further promoting diversity and expanding our youth engagement and employment programmes.
- Continuing to make working for SFRS more fulfilling and ensuring all our people can have their say regarding how we work.
- Promoting a culture that values inclusion, promotes fairness, equality and respect for all while providing dignified work facilities for our people.

#### **SUPPORTING OUR LONG-TERM VISION PRIORITIES**

- We will be an organisation that works in agile and smart ways to support our staff to achieve a positive work/life balance.
- We will invest in developing our leaders and train our staff to the highest standards.
- We will value difference of views, experiences and backgrounds within and out with our organisation.

- Mental Health Strategy 2020-2030
- Agile Working Framework
- Communications and Engagement Strategy
- Positive Action Strategy

- Corporate Parenting Plan 2020-2023
- Training Strategy 2020-2025
- Resourcing Plan 2021-2026

#### **OUTCOME SEVEN:**

Community safety and wellbeing improves as we work effectively with our partners.

#### WHAT WE WILL DO

Partnership working is at our core. The difference it made to our operations throughout the pandemic was key to helping communities through this challenging time. We will continue to work closely with our partners, including with other fire and rescue services throughout the UK and internationally, to improve firefighter safety and the wellbeing of individuals and communities. We will remain fully committed to Community Planning, and work with partners including Police Scotland, the Scottish Ambulance Service, Local Authorities, Health Boards, the Third Sector and Community Groups throughout Scotland. Partnership working is vital to ensure we perform at our best in all that we do. We will work more closely with our communities to understand their changing needs and include them in the design, development and prioritisation of our services.

#### WHAT SUCCESS WILL LOOK LIKE IN THREE YEARS

By 2025 we will be recognised as a reliable and valued partner, delivering an effective emergency service and a wide range of place based initiatives with partners across Scotland and further afield. We will achieve this by:

- Continuing our commitment to Community Planning and partnership working across all localities in Scotland.
- Working with our partners to further safeguard the young and our vulnerable adults.
- Working with our partners to address common service demand challenges.
- Sharing more of our premises with partners and seeking efficiencies where we can through collaborative working.
- Engaging more with communities and partners when designing, developing and delivering services.
- Being positively valued by our partners and communities in all that we do.

#### **SUPPORTING OUR LONG-TERM VISION PRIORITIES**

- Partnership working will be at the core of how we work.
- We will be innovative in our use of technology, data and information to change how we work.
- We will be driven by a deeper understanding of the needs of our communities.
- We will be a more environmentally sustainable organisation.

- Business Intelligence Strategy 2021-2024
- Communications and Engagement Strategy

## 7. TELL US WHAT YOU THINK

This draft Strategic Plan 2022-2025 sets out what our broad ambitions will be over the next three years. Your views are important to us and you are invited to tell us what you think of our approach.

The formal consultation for this draft Strategic Plan opened on Monday 9 May 2022 and will run until Sunday 10 July 2022. To ensure we review and manage all responses consistently please feedback to us using our online survey. This can be accessed at <u>firescotland.citizenspace.com</u>. After the consultation is closed we will publish the results.

If you cannot access our online survey, or if you would like more information about the Scottish Fire and Rescue Service you can:

Write to: Scottish Fire and Rescue Service Headquarters

> Westburn Drive Cambuslang G72 7NA

0141 646 4501 Phone:

Visit our website: www.firescotland.gov.uk

#### Acknowledgements

The Scottish Fire and Rescue Service would like to thank the many people of Scotland and our own staff members who contributed their time, knowledge and experiences to help us develop this document.



www.firescotland.gov.uk